

ONE FOR ALL.

The clever battery for workshop and garden.

Einhell Germany AG









TOOLS

| Power Tools | | Stationary Tools |

2016/2017

Einhell. Well done.

Based in Landau an der Isar in southern Germany, Einhell Germany AG is one of the world's leading suppliers of in-house developed and distributed solutions for DIY enthusiasts and trade professionals for use in the home, garden and for leisure purposes. For more than 50 years and in more than 40 countries, Einhell has provided professional expertise in its partnerships with retailers for the supply of hand-held power tools, stationary tools and machines including garden equipment and water technology.

With its tagline "Einhell" WELL DONE", Einhell can increasingly claim to be blazing a trail in the development of innovative new products and technologies that impress customers with their outstanding value for money.

As a company, Einhell focuses on generating sustainable international growth as well as reinforcing its position in the market by supplying "Brand Quality at the Best Price"



Einhell. Brand quality and service.

- Our new multi-stage quality assurance system covers everything without exception: from audits of our production facilities around the world to our complete service for the end user.
- The Einhell RED Service covering the D/A/CH markets provides fast, all-round expert assistance and comes with a 10-year parts availability guarantee.







POWER TOOLS

Power X-Change	OWER CHANGE	4
		<u>.</u>
The battery system Cordless drill		8
Cordless impact drill		10
Cordless impact driver		12
Cordless rotary hammer		13
Cordless all-purpose saw		14
Cordless hand-held circular saw		15
Cordless pendulum jigsaw		15
Cordless angle grinder		16
Cordless multi sander		17
Cordless lights Cordless radio		18 19
USB power bank		19
Power X-Change accessories (batteries, charger)		20
Tower A change accessories (bacteries, charger)		<u>- v</u> .
Screwing		22
Cordless Screwdriver (Li-lon)		22
Cordless drill (Li-lon)		24
Cordless impact drill (Li-lon)	y	32
Cordless impact driver (Li-lon)		34
Cordless drill (NiCd)		36
Cordless impact drill (NiCd)		39
Drywall screw gun		40
Drilling & mixing	A 2	41
Impact drill		42
Cordless rotary hammer		48
Rotary hammer		49
Demolition hammer		53
Paint and mortar mixer		54
Cutting		56
Cordless angle grinder		57
Angle grinder		58
Milling & Planing		64
Masonry channel cutter Biscuit jointer		65 65
Router		66
Electric planer		67
•		
Sawing		68
Cordless pendulum jigsaw		69
Jigsaw		70
Cordless all-purpose saw All-purpose saw		72 73
Cordless hand-held circular saw		74
Mini hand-held circular saw		75
Hand-held circular saw		76
Crimdina		70
Grinding		79
Multimaxx cordless		80
Multimaxx		82
Grinding and engraving tool		83
Delta sander Cordless multi sander		84 85
Multi sander		85
Orbital sander		88
Eccentric sander		90
Belt sander		91
Drywall power sander		92
More power tools	The Tile	93
Cordless tacker		93
Hot air gun		94

STATIONARY TOOLS

96
98
100
102
104
109
110
111
111
112
113
113
114
117
118
119
125
126
129
130
131
140
145
146
148
150
151
153
154
154
155

Einhell Germany AG recommends accessories from



www.kwb.eu



ONE FOR ALL.

THE CLEVER BATTERY SYSTEM FOR WORKSHOP AND GARDEN.





BUY ONCE, SAVE FOR EVER.



FREEDOM FROM CABLES.







NOW THERE'S EVEN MORE.

MORE APPLICATIONS.

The Power X-Change system includes batteries with a nominal charge of 1.5 Ah to 5.2 Ah - so there's always a battery for every application!

3.0-4.0 Ah 1.52.0 Ah

SHORT CHARGING TIME.

Innovative battery technology – optimized charging – much shorter charging times. The 1.5 Ah battery, for example, is ready for use again after charging for just 30 minutes.



MORE POWER.

Twin-Pack technology for maximum power:

For extremely energy-intensive applications 2 rechargeable batteries are simply used in one machine – e.g. in the lawn mower.

So the power comes from 2 x 18 V = 36 V – unique in the DIY sector.



MORE SAFETY.

The Einhell ABS – Active Battery Management System – is setting the standard in terms of safety.

The temperature, current and voltage are constantly monitored, not only of the battery as a whole but also of each individual battery cell.

This is the maximum possible safety.



MONITORED BY

Active Battery Management System



POWER X-CHANGE.

PUTTING THE SYSTEM INTO BATTERY POWER.



BUY 1 SET.

Start your Power X-Change family! Buy one set consisting of

Power tool

- + Battery
- + Charger



START SAVING RIGHT AWAY.

Buy your next power and garden tools

WITHOUT the battery and WITHOUT the charger.

So you'll save with every new tool purchase.



OR INDIVIDUALLY.

The choice is yours: you can also buy each tool and each battery + charger individually.





TE-CD 18 Li Brushless



Battery pack	Compatible with Power X-Change
Torque	60 Nm
Gears	2-speed gearbox
Speed	0 - 500 min ⁻¹ / 0 - 1800 min ⁻¹
Torque selector settings	19 + 1
Drill chuck	13 mm (single sleeve)
Standard accessories	Additional handle
Net weight gross weight	1.1 kg 1.3 kg
Packing dimensions	235 x 196 x 76 mm
Packaging unit	5
Article number	45.138.50

EAN code



EAN code



High quality quick-change chuck made of



Brushless motor for longer operating times and more power



High-grade LED light Safe grip thanks to additional handle



Single-sleeve quick-change chuck



2-speed metal gearbox



High-grade LED light



Slim and ergonomic design with soft grip

TE-CD 18 Li



Battery pack	18 V / 1500 mAh / Li-lon
Torque	48 Nm
Gears	2-speed gearbox
Speed	0 – 320 min ⁻¹ / 0 – 1350 min ⁻¹
Torque selector settings	23 + 1
Drill chuck	10 mm (single sleeve)
Charging time	30 min
Standard accessories	System battery 1.5 Ah, 30 min fast charger, transport and storage case
Net weight gross weight	1.5 kg 3.7 kg
Packing dimensions	420 x 335 x 105 mm
Packaging unit	4
Article number	45.136.90

EAN code



30 min fast charger



Single-sleeve quick chuck



Direction indicator



Battery technology with Einhell ABS











BRUSHLESS MOTORS

Brushless motors - the next generation power source for powerful DIY tools

Product development with a punch

Brushless motors are more effective than brushed electric motors and therefore perform better - that's why this new development really packs a punch!

Longer operating times

Brushless motors have up to 50 % more battery life per charge and therefore cause fewer interruptions to the work and make light work of lengthy jobs in the home and garden.

Long service life

Since they are so highly effective, brushless motors do not heat up during use like other motors, keeping wear and tear to a minimum and guaranteeing a longer service life.

CORDLESS IMPACT DRILL

CE

TE-CD 18 Li-i Brushless

NEW!



Battery pack	Compatible with Power X-Change
Torque	60 Nm
Gears	2-speed gearbox
Speed	0 - 500 min ⁻¹ / 0-1800 min ⁻¹
Blow rate	0 - 9350 min ⁻¹ / 0 - 31500 min ⁻¹
Torque selector settings	19+1+1
Drill chuck	13 mm (single sleeve)
Standard accessories	Additional handle
Net weight gross weight	1.4 kg 1.7 kg
Packing dimensions	250 x 200 x 74 mm
Packaging unit	5
Article number	45.138.60
EAN code	4 006825 612417



High quality quick-change chuck made of



and more power



Screw fixings, drilling, hammer drilling



Safe grip thanks to additional handle

CORDLESS IMPACT DRILL

TE-CD 18-2 Li-i



Battery pack	18 V / 1500 MAN / LI-10N
Torque	48 Nm
Gears	2-speed gearbox
Speed	0 – 320 min ⁻¹ /0 – 1350 min ⁻¹
Blow rate	0 - 5120 min ⁻¹ / 0 - 21600 min ⁻¹
Torque selector settings	23+1+1
Drill chuck	13 mm (single sleeve)
Charging time	30 min

Standard accessories

System battery 1.5 Ah, 30 min fast charger, additional handle, metal depth stop, transport and storage case

Net weight | gross weight 1.8 kg | 4.0 kg

Packing dimensions 420 x 335 x 105 mm

Packaging unit 4

Article number 45.138.00

EAN code

3 FUNCTIONS

Screw fixings, drilling, hammer drilling



Large 13 mm quick-change chuck



Handy belt clip



Battery technology with Einhell ABS





CORDLESS IMPACT DRIVER

TE-CI 18 Li











The unrivaled Triathlon motor — power, speed and endurance



High-quality, robust design



Special mechanism to reduce impact on the joints from screwing action



Short, ergonomic design with soft grip

CORDLESS ROTARY HAMMER

TE-HD 18 Li





 ϵ



	(
	•

Battery pack	18 V / 1500 mAh / Li-lon
Speed	0 – 1100 min ⁻¹
Blow rate/strength	0 – 5700 min ⁻¹ / 1.0 J
Drilling capacity concrete	12 mm
Drill chuck	SDS-plus tool holder
Standard accessories	System battery 1.5 Ah, 30 min fast charger, bit holder, transport and storage case
Net weight gross weight	1.5 kg 4.3 kg
Packing dimensions	110 x 330 x 410 mm
Packaging unit	4

Article number EAN code 45.138.10







Robust metal gearbox



Simple speed setting control



LED-light





TE-AP 18 Li



TRIATHLON MOTOR -

HIGH-QUALITY MOTOR FOR EXCEL-LENT SCREW FITTING RESULTS



Much more torque provided by 4-pole motor (2 magnets) instead of 2-pole motor with no increase in size - so it is small and handy yet still powerful!



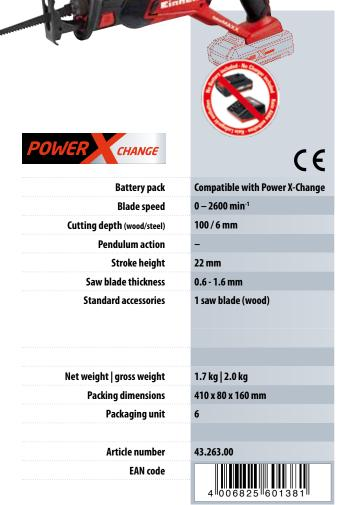
Speed

Improved power transmission resulting in low speed loss under load. This means more torque and faster progress with jobs!



Endurance

The Triathlon motor is more efficient than standard motors and therefore boasts lower energy consumption and less wear. This means a longer battery life and therefore more screws fitted with every battery charge!





For universal use in gardens, workshops and on building sites



The unrivaled Triathlon motor — power, speed and endurance



No tools required to change saw blade and adjust soleplate

CORDLESS HAND-HELD CIRCULAR SAW

TE-JS 18 Li

SOLO



Battery pack	Compatible with Power X-Change
ldling speed	4200 min ⁻¹
Saw blade	150 x 10 mm
Number of teeth	24
Cutting depth 90°	48 mm
Cutting depth 45°	32 mm
Standard accessories	Parallel guide, key for changing the saw blade
Net weight gross weight	n/a
Packing dimensions	570 x 345 x 225 mm
Packaging unit	2
Article number	43.312.00
EAN code	4 006825 612394





Simple, tool-free adjustment of cut depth and angle



High-grade LED light



Compact, handy and ergonomic design



Compatible with Einhell guide rail system



Special stroke makes exact or particularly fast cuts possible



Perfect view of the workpiece: Dust blow-off function and LED lamp



Universal saw blade holder / tool-free saw blade change



Plastic insert greatly reduces splintering on the workpiece surface





Extensive safety package: restart safeguard, softstart function and overload cut-out



Greatly reduced vibrations thanks to separation of motor and gearing.



Slimline design for comfortable and ergonomic operation



Lightest angle grinder in its class



CORDLESS MULTI SANDER

TE-OS 18 Li

SOLO





With "Extreme Fix" Velcro fastening for quick and secure fastening of abrasive paper



Efficient dust extractor and filter box for added cleanliness



Soft grip molded to the palm of the hand



Robust solid metal impeller for smooth and quiet action







TE-CL 18 Li





Battery pack	Compatible with Power X-Change
Light source	3 high-performance LEDs
Luminosity	270 Lumen
Burn time	8 h (1.5 Ah)
	16 h (3.0 Ah)
	32 h (5.2 Ah)

Net weight gross weight	0.17 kg 0
Packing dimensions	90 x 50 x 1
Packaging unit	60
Article number	45.141.10
EAN code	
EAN code	

).21 kg 80 mm







Ultra-long burn time (up to 32 hrs)

Variable angle adjustment



Adjustable cone of light



High luminosity



High quality LED of the company CREE Ltd.



High flexibility thanks to a swiveling head



Practical metal hook



Optimum illumination thanks to the diffusion angle of up to 33 $\,\mathrm{m}$

TE-CR 18 Li

NEW!

TE-CP 18 Li USB

SOLO





CE

POWER CHANGE

NEW!

Battery pack	Compatible with Power X-Change
Frequency AM	522 – 1620
Frequency FM	87.5 – 108
Storage space for 10 radio stations	10/10 (FM/AM)
Standard accessories	AUX in connector

Net weight gross weight	0.6 kg 0.8 kg
Packing dimensions	140 x 95 x 220 mm
Packaging unit	4
Article number	34.080.15
EAN code	4 006825 609196





10 storage spaces for radio stations



Practical rear side storage facility



Facility for mounting on the wall



AUX-in connector can be used to connect a mobile phone or an MP3 player



Practical and mobile - external power source for charging battery-powered devices



Power source for charging other, smaller rechargeable batteries



2 USB ports for charging two devices simultaneously (incl. 1 port for fast charging)



Power source for charging a mobile phone, tablet, MP3 player, ...





X-CHANGE-STARTER-KIT Set comprising 1.5 Ah system battery and high-speed system charger 18 V (charging time 30 min)

Art. No. 45.120.21 PU 12 EAN code



POWER X-CHANGE CHARGE fast charger 18 V, charging time 30 min

Art. No. 45.120.11 PU 8 EAN code




POWER X-CHANGE system battery 18 V / 1.5 Ah

Art. No. 45.113.40 PU 24 EAN code



POWER X-CHANGE system battery 18 V / 2.0 Ah





POWER X-CHANGE system battery 18 V / 3.0 Ah

Art. No. 45.113.41 PU 24 EAN code



POWER X-CHANGE system battery 18 V / 4.0 Ah

Art. No. 45.113.96 PU 24 EAN code



POWER X-CHANGE system battery 18 V / 5.2 Ah

Art. No. 45.113.57 PU 12 EAN code



Einhell recommends accessories supplied by



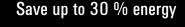
THE NEW KWB ACCESSORIES FOR CORDLESS MACHINES AND MAINS-POWERED ELECTRICAL TOOLS.

All the benefits at a glance:

- + Innovative design makes working easier
- + Saves time so you can work for longer on one battery charge
- + Less strain on cordless tool

- + Sawdust removed quicker
- + More rapid sawing
- + Work more efficiently and save time











SUITABLE FOR EINHELL POWER X-CHANGE TOOLS






FCE Hardwood Drill Bit with TwinLand® groove design. For bangkirai, hardwoods and softwoods









Reciprocating saw with patented sawblade geometry for plenty of additional cutting pressure - for use with hardwoods and softwoods, laminate, parquet, nonferrous metals and wood with metal residues







Saber saw with patented sawblade geometry for plenty of additional cutting pressure - for use with hardwoods and softwoods, framing timber, dry greenheart, nonferrous metals and wood with metal residues











AGGRESSO-FLEX® Diamond Cutting Disks Ultra-thin cutting edge, turbo-shaped, suitable for concrete, tiles, stoneware and artificial stone








Multi-blade hole sawing attachment with patented flutes, supplied with 8 or 7 blades, for wood, chipboard and plasterboard





TC-SD 3,6 Li











Ergonomic softgrip



 $LED\ battery\ capacity\ indicator$



incl. 6 bits



CORDLESS SCREWDRIVER

TE-SD 3,6 Li



	CE
Battery pack	3.6 V / 1500 mAh / Li-lon
Speed	200 min ⁻¹
Torque	3.5 Nm
Charging time	3 h
Standard accessories	9 bits, charger station with bit depot
Net weight gross weight	0.4 kg 1.2 kg
Packing dimensions	245 x 190 x 90 mm
Packaging unit	10
Article number	45.134.90
EAN code	4 006825 580150



+ 30% capacity



Turnable handle



Torque selector settings



Charger station





LITHIUM-ION TECHNOLOGY FROM EINHELL

Ready for use at any time.

Rechargeable lithium-ion batteries are not afflicted by self-discharge. Nor do they suffer from memory effect. They can be charged without any problems at any time — even after a long period of disuse. Say goodbye to the days when a flat battery put paid to your project — always ready for action!

Full power.

The lithium-ion system guarantees that the full capacity is always available – all (battery) life long!

Small - light - handy.

Rechargeable lithium-ion batteries are much smaller and lighter than nickel-cadmium batteries of the same capacity. This makes light work of the various jobs — so you can work for hours without feeling the strain.

Special protection – long life.

Special protective mechanisms (e.g. continuous monitoring of voltage and temperature) lengthen the service life of Einhell rechargeable lithium-ion batteries.



AS CONFIRMED BY CONSUM-ER TESTING AGENCY TEST-BERICHTE.DE: EINHELL IS A QUALITY BRAND

Rated first class in Cordless Screwdriver category

In July 2015, the consumer portal testberichte.de named Einhell a "2015 Quality Brand" in the Cordless Screwdriver category.

testberichte.de>s Quality Brand award is given to manufacturers who regularly achieve above-average scores in independent tests conducted by trade magazines. The award is proof of Einhell Germany's top class product portfolio and the outstanding product quality offered by the company.

testberichte.de is Germany's biggest independent online platform for professional consumer product testing and comparison; it does not test the products itself but lists test results from more than 650 German language test magazines.

EINHELL. WELL DONE.

CORDLESS DRILL

TH-CD 12 Li



Battery pack	12 V / 1300 mAh / Li-lon
Torque	22 Nm
Gears	1-speed gearbox
Speed	0 – 400 min ⁻¹
Torque selector settings	19 + 1
Drill chuck	10 mm
Charging time	3 – 5 h
Standard accessories	Battery pack, charger
Net weight gross weight	1.0 kg 1.5 kg
Packing dimensions	198 x 67 x 193 mm
Packaging unit	10
Article number	45.136.50
EAN code	4 006825 592320



Magnetic bit/screw holder



Quick-change chuck



20-step torque selector



Ergonomic softgrip

TH-CD 12-2 Li

TC-CD 12 Li



Battery pack	12 V / 1300 mAh / Li-lon
Torque	24 Nm
Gears	2-speed gearbox
Speed	0 - 350 min ⁻¹ / 0 - 1300 min ⁻¹
Torque selector settings	19 + 1
Drill chuck	10 mm (single sleeve)
Charging time	3-5 h
Standard accessories	Charger, transport and storage case
Net weight gross weight	1.0 kg 2.0 kg
Packing dimensions	280 x 220 x 79 mm
Packaging unit	5
Article number	45.136.60
EAN code	4 006825 592436



Battery pack	12 V / 1300 mAh / Li-lon
Torque	20 Nm
Gears	2-speed gearbox
Speed	0 – 300 min ⁻¹ / 0 – 1050 min ⁻¹
Torque selector settings	17 + 1
Drill chuck	10 mm (single sleeve), removable
Charging time	1h
Standard accessories	System battery, 1h fast charger, removable drill chuck, transport and storage case
Net weight gross weight	1.1 kg 2.1 kg
Packing dimensions	283 x 243 x 85 mm
Packaging unit	5
Article number	45.132.06
EAN code	4 006825 599060



Drilling and screwing

20-step torque selector






Ergonomic softgrip



2-speed high-performance gearbox





Removable chuck to shorten the tool and reduce weight



Ergonomic softgrip

CORDLESS DRILL

TE-CD 12 Li

WITH 2ND BATTERY PACK



Battery pack	12 V / 1300 mAh / Li-lon
Torque	25 Nm
Gears	2-speed gearbox
Speed	0 – 350 min ⁻¹ /0 – 1300 min ⁻¹
Torque selector settings	17 + 1
Drill chuck	10 mm (single-sleeve)
Charging time	1 h
Standard accessories	2nd battery pack, 1 h fast charger, transport and storage case
Net weight gross weight	1.0 kg 2.4 kg
Packing dimensions	330 x 265 x 95 mm
Packaging unit	5
Article number	45.136.02
EAN code	4 006825 588583





2-speed high-performance gearbox



Single-sleeve drill chuck with spindle lock



Short, ergonomic design



1 h fast charger with Einhell ABS



Small and easy to use



Single-sleeve drill chuck with quick stop



2-speed high-performance gearbox



1 h fast charger with Einhell ABS

TH-CD 14,4-2 2B Li

WITH 2ND BATTERY PACK



Battery pack	14.4 V / 1300 mAh / Li-lon
Torque	33 Nm
Gears	2-speed gearbox
Speed	0 - 350 min ⁻¹ / 0 - 1150 min ⁻¹
Torque selector settings	19+1
Drill chuck	10 mm (single-sleeve)
Charging time	3 – 5 h
Standard accessories	2nd battery pack, charger, transport and storage case
Net weight gross weight	1.4 kg 3.1 kg
Packing dimensions	305 x 295 x 105 mm
Packaging unit	5
Article number	45.136.71
EAN code	4 006825 592511



2-speed gear: for drilling and screw fixings



Easy tool-change



Ergonomic softgrip



Robust metal gearbox











TE-CD 14,4-2 Li 2B

WITH 2ND BATTERY PACK



Battery pack	14.4 V / 1300 mAh / Li-lon
Torque	38 Nm
Gears	2-speed gearbox
Speed	0 – 310 min ⁻¹ / 0 – 1300 min ⁻¹
Torque selector settings	23 + 1
Drill chuck	10 mm (single-sleeve)
Charging time	1 h
Standard accessories	2nd battery pack, 1h fast charger, transport and storage case
Net weight gross weight	1.4 kg 4.2 kg
Packing dimensions	380 x 110 x 340 mm
Packaging unit	4
Article number	45.132.98
EAN code	4 006825 577631





Direction indicator



LED battery capacity indicator



90° stop faces



1h fast charger with Einhell ABS



Sturdy 2-speed gearbox: for drilling and screwfi xings



LED battery indicator



Easy tool-change



Battery technology with Einhell ABS

TE-CD 18 Li Brushless





POWER CHANGE

Battery pack	Compatible with Power X-Change
Torque	60 Nm
Gears	2-speed gearbox
Speed	0 - 500 min ⁻¹ / 0 - 1800 min ⁻¹
Torque selector settings	19+1
Drill chuck	13 mm (single sleeve)
Standard accessories	Additional handle
Net weight gross weight	1.1 kg 1.3 kg
Packing dimensions	235 x 196 x 76 mm
Packaging unit	5
Article number	45.138.50
EAN code	4 006825 610130



High quality quick-change chuck made of



High-grade LED light



Brushless motor for longer operating times and more power



Safe grip thanks to additional handle



BRUSHLESS MOTORS

Brushless motors - the next generation power source for powerful DIY tools

Product development with a punch

Brushless motors are more effective than brushed electric motors and therefore perform better - that's why this new development really packs a punch!

Longer operating times

Brushless motors have up to 50 % more battery life per charge and therefore cause fewer interruptions to the work and make light work of lengthy jobs in the home and garden.

Long service life

Since they are so highly effective, brushless motors do not heat up during use like other motors, keeping wear and tear to a minimum and guaranteeing a longer service life.







TE-CD 18 Li









30 min fast charger



Direction indicator



Single-sleeve quick-change chuck



Battery technology with Einhell ABS





Article number EAN code

Single-sleeve quick-change chuck



45.138.30

2-speed metal gearbox



High-grade LED light



Slim and ergonomic design with soft grip





NEW!

TC-CD 18-2 Li-i



	II monoconom
Battery pack	18 V / 1500 mAh / Li-lon
Torque	40 Nm
Gears	2-speed gearbox
Speed	0-350 min ⁻¹ / 0-1250 min ⁻¹
Blow rate	0-5250 min ⁻¹ / 0-18750 min ⁻¹
Torque selector settings	18+1+1
Drill chuck	13 mm (single sleeve)
Charging time	1h
Standard accessories	2nd battery pack, charger, transport and storage case
Net weight gross weight	1.5 kg 3.3 kg
Packing dimensions	310 x 100 x 295 mm
Packaging unit	5
Article number	45.138.25
EAN code	4 006825 610468



Screw fixings, drilling, hammer drilling



2-speed metal gearbox



High-quality 13 mm quick-change drill chuck made of metal



High-grade LED light

TE-CD 18 Li-i Brushless

NEW!

POWER CHANGE

	• •
Battery pack	Compatible with Power X-Change
Torque	60 Nm
Gears	2-speed gearbox
Speed	0 - 500 min ⁻¹ / 0-1800 min ⁻¹
Blow rate	0 - 9350 min ⁻¹ / 0 - 31500 min ⁻¹
Torque selector settings	19+1+1
Drill chuck	13 mm (single sleeve)
Standard accessories	Additional handle
Net weight gross weight	1.4 kg 1.7 kg
Packing dimensions	250 x 200 x 74 mm
Packaging unit	5
Article number	45.138.60
EAN code	4 006825 612417



High quality quick-change chuck made of metal



Screw fixings, drilling, hammer drilling



Brushless motor for longer operating times and more power



Safe grip thanks to additional handle

CORDLESS IMPACT DRILL

TE-CD 18-2 Li-i



Battery pack	18 V / 1500 MAN / LI-ION
Torque	48 Nm
Gears	2-speed gearbox
Speed	$0 - 320 min^{-1} / 0 - 1350 min^{-1}$
Blow rate	0 - 5120 min ⁻¹ / 0 - 21600 min ⁻¹
Torque selector settings	23+1+1
Drill chuck	13 mm (single sleeve)
Charging time	30 min

Standard accessories

System battery 1.5 Ah, 30 min fast charger, additional handle, metal depth stop, transport and storage case

Net weight | gross weight | 1.8 kg | 4.0 kg

Packing dimensions | 420 x 335 x 105 mm

Packaging unit | 4

Article number 45.138.00

EAN code



Screw fixings, drilling, hammer drilling



Large 13 mm quick-change chuck



Handy belt clip



Battery technology with Einhell ABS













CORDLESS IMPACT DRIVER

TE-CI 18 Li









The unrivaled Triathlon motor — power, speed and endurance



High-quality, robust design



Special mechanism to reduce impact on the joints from screwing action



Short, ergonomic design with soft grip



TC-CD 12-2



Battery pack	12 V / 1100 mAh / NiCd
Speed	0 – 350 min ⁻¹ / 0 – 1100 min ⁻¹
Torque selector settings	14 Nm / 19 + 1
Charging time	3 – 5 h
Gears	2-speed gearbox
Drill chuck	10 mm (double sleeve)
Standard accessories	Charger, transport and storage case
Net weight gross weight	1.5 kg 2.9 kg
Packing dimensions	290 x 305 x 115
Packaging unit	5
Article number	45.135.20
EAN code	4 006825 581546



2-speed high-performance gearbox



20-fold torque settings



Double sleeve drill chuck with quick stop



Magnetic bit/screw holder

NICKEL-CADMIUM BATTERIES

Einhell nickel-cadmium batteries

Quality comes from experience.

The great benefit you get with nickel-cadmium batteries is Einhell's long-standing experience with this type of battery. No more surprises on the job or in the handling with this impressive and robust battery.

Extremely durable.

Unlike other similar battery systems, nickel-cadmium batteries have one distinctive quality - they are considerably more tolerant of deep discharge.

Excellent performance at low temperatures.

The high resistance of NiCd batteries comes into its own at low temperatures, making easy work of outside jobs.

TC-CD 14,4-2 2B WITH 2ND BATTERY PACK

TC-CD 14,4 2B WITH 2ND BATTERY PACK



Battery pack	14.4 V / 1100 mAh / NiCd
Speed	0 – 550 min ⁻¹
Torque / Torque selector settings	18 Nm / 19 + 1
Charging time	3 - 5 h
Gears	1-speed gearbox
Drill chuck	10 mm (double sleeve)
Standard accessories	2nd battery pack, charger
Net weight gross weight	1.5 kg 2.7 kg
Packing dimensions	230 x 250 x 90 mm
Packaging unit	10
Article number	45.135.40
EAN code	





Quickstop



High torque motor



Soft grip

Magnetic bit/screw holder



2-speed high-performance gearbox



High-torque motor



Quickstop



Soft grip

CORDLESS DRILL

TC-CD 18-2 2B

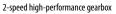
WITH 2ND BATTERY PACK



Battery pack	18 V / 1200 mAh / NiCd
Speed	0 – 350 min ⁻¹ / 0 – 1100 min ⁻¹
Torque / Torque selector settings	30 Nm / 19 + 1
Charging time	3 – 5 h
Gears	2-speed gearbox
Drill chuck	10 mm
Standard accessories	2nd battery pack, charger, transport and storage case
Net weight gross weight	1.7 kg 4.1 kg
Packing dimensions	385 x 305 x 103 mm
Packaging unit	5

Article number 45.135.50 EAN code







High-torque motor



Battery capacity indicator



Art. No. 45.135.45 PU 5







TC-CD 18-2 i

TC-CD 18-2 1h



Battery pack	18 V / 1200 mAh / NiCd
Speed	0 – 350 min ⁻¹ / 0 – 1100 min ⁻¹
Torque / Torque selector settings	30 Nm / 19 + 1
Charging time	1 h
Gears	2-speed gearbox
Drill chuck	10 mm
Standard accessories	2nd battery pack, 1 h fast charger, transport and storage box
Net weight gross weight	1.2 kg 4.3 kg
Packing dimensions	390 x 315 x 105 mm
Packaging unit	5
Article number	45.135.55
EAN code	





1 hour fast charger



2-speed metal gearbox



Battery capacity indicator



High-torque motor



Also suitable for drilling into masonry



2-speed metal gearbox



Quick and easy tool-change



Battery capacity indicator

TH-DY 500 E



Net weight gross weight	1.7 kg 2.1 kg
Packing dimensions	315 x 230 x 75 mm
Packaging unit	5
Article number	42.599.05
EAN code	4 006825 587821



Robust aluminium gear head



Precise screw depth adjustment



Auto start/stop gearing



Handy belt clip



AUTO-START-STOP

Fast - practical - powerful.

The Auto Start-Stop gear enables particularly fast screw operations. The motor is disconnected from the bit holder - the spindle only turns if the screw is pressed. The motor remains at the speed range and the screws are screwed in in next to no time.

Consistent screw depth - clean result.

The infinitely adjustable depth stop stops the screwing-in process, ensuring consistent and precise screw depths.



TE-ID 500 E

TC-ID 650 E



L	7

Mains connection	230 – 240 V ~ 50 Hz
Power rating	550 W
Gears	1-speed gearbox
Speed	0 – 3000 min ⁻¹
Drilling capacity (wood/concrete/steel)	25/10/8 mm
Blow rate	0 – 48000 min ⁻¹
Drill chuck	13 mm
Standard accessories	Metal depth stop, additional handle, transport and storage case
Net weight gross weight	1.7 kg 3.2 kg
Packing dimensions	328 x 97 x 295 mm
Packaging unit	4
Article number	42.596.10
EAN code	4 006825 591347



CE

Mains connection	230 V ~ 50 Hz
Power rating	650 W
Gears	1-speed gearbox
Speed	0 – 2600 min ⁻¹
Drilling capacity (wood/concrete/steel)	25 / 13 / 10 mm
Blow rate	0 – 41600 min ⁻¹
Drill chuck	13 mm
Standard accessories	Metal depth stop, additional handle
Net weight gross weight	1.8 kg 2.2 kg
Packing dimensions	282 x 68 x 225 mm
Packaging unit	10
Article number	42.586.82
EAN code	4 006825 602166



Quality chuck with locking function



Small, easy-to-use design



Large ergonomic soft grip surfaces



Simple speed setting control



Practical belt hook to keep your hands free



2 functions: drilling and hammer drilling



Robust metal depth stop



Simple speed setting control

IMPACT DRILL

RT-ID 65/1



	D OCCURRENT
Mains connection	230 – 240 V ~ 50 Hz
Power rating Power rating	650 W
Gears	1-speed gearbox
Speed	0 – 3000 min ⁻¹
Drilling capacity (wood/concrete/steel)	25 / 13 / 10 mm
Blow rate	0 – 48000 min ⁻¹
Drill chuck	13 mm
Standard accessories	Metal depth stop, additional handle, transport and storage case
Net weight gross weight	2.1 kg 3.7 kg
Packing dimensions	340 x 348 x 120 mm
Packaging unit	5
Article number	42.597.35
EAN code	



Quality chuck and spindle lock



SPEED PRE-SELECTION

Additional handle with drill bit depot

Simple speed setting control



3 functions: screw fixings, drilling, hammer drilling





Einhell Germany AG

TC-ID 710 E



C€

Mains connection	230 V ~ 50 Hz
Power rating	710 W
Gears	1-speed gearbox
Speed	0 – 2700 min ⁻¹
Drilling capacity (wood/concrete/steel)	25 / 13 / 10 mm
Blow rate	0 – 43200 min ⁻¹
Drill chuck	13 mm
Standard accessories	Metal depth stop, additional handle
Net weight gross weight	2.1 kg 2.3 kg
Packing dimensions	307 x 78 x 240mm
Packaging unit	6
Article number	42.597.61
EAN code	4 006825 602173







2 functions: drilling and hammer drilling



Electronic speed control



Additional handle



IMPACT DRILL

TC-ID 720 E





EAN code

Quick chuck with locking function



Electronic speed control



Additional handle with anti-twist protection



Large ergonomic soft grip surfaces





TE-ID 750 E





Without constant With constant electronic control electronic control

CONSTANT ELECTRONIC CONTROL -CRUISE CONTROL FOR POWER TOOLS

Always on full power.

Dynamic speed control – for zero speed loss even under load.

Better – safer – faster.

The constant electronic control guarantees consistent speed and smooth drilling action. The result is better, the process is safer, and progress is faster.

TE-ID 750/1 E
Item identical to TE-ID 750 E,
but dust extraction device not
included



IMPACT DRILL TH-ID 1000 KIT

Item identical to TH-ID 1000, but with 50 pcs. drill and bit set



TE-ID 1050/1 CE

Item identical to TE-ID 1050 CE but dust extraction device not included

EAN code





CE

Mains connection	220 - 240 V ~ 50 Hz
Power rating	750 W
Gears	1-speed gearbox
Speed	0 - 2700 min ⁻¹
Drilling capacity (wood/concrete/steel)	30/14/12 mm
Blow rate	0 - 43200 min ⁻¹
Drill chuck	13 mm
Standard accessories	Metal depth stop, additional handle, dust extraction device, transport and storage case
Net weight gross weight	2.4 kg 4.0 kg
Packing dimensions	360 x 120 x 285 mm
Packaging unit	4
Article number	42.596.70
EAN code	4 006825 589054







Drill bits easy to change



Simple speed setting control



Additional handle with anti-twist protection

TH-ID 1000 E

TE-ID 1050 CE







Mains connection	230 V ~ 50 Hz
Power rating Power rating	1010 W
Gears	1-speed gearbox
Speed	0 – 3000 min ⁻¹
Drilling capacity (wood/concrete/steel)	32/16/13 mm
Blow rate	0 – 48000 min ⁻¹
Drill chuck	13 mm
Standard accessories	Metal depth stop, additional handle
Net weight gross weight	2.1 kg 2.6 kg
Packing dimensions	315 x 141 x 235 mm
Packaging unit	8
Article number	42.598.25
EAN code	4 006825 587777



Power rating	1050 W
Gears	2-speed gearbox
Speed	0 – 1000 min ⁻¹ / 0 – 2800 min ⁻¹
Drilling capacity (wood/concrete/steel)	40 / 16 / 13 mm
Blow rate	0 – 15000 min ⁻¹ / 0 – 42000 min ⁻¹
Drill chuck	13 mm
Standard accessories	Metal depth stop, additional handle, dust extraction device, transport and storage case
Net weight gross weight	3.0 kg 5.0 kg
Packing dimensions	400 x 120 x 330 mm
Packaging unit	2
Article number	42.596.20
EAN code	4 006825 591361



Robust metal drill chuck



Additional handle with anti-twist protection



Dust-free drilling



2-speed gear – screwing and drilling



Electronic speed control



Large ergonomic soft grip surfaces



Electronic speed control prevents loss of power



Additional handle with anti-twist protection

CORDLESS ROTARY HAMMER

TE-HD 18 Li









((

Battery pack	18 V / 1500 mAh / Li-lon
Speed	0 – 1100 min ⁻¹
Blow rate/strength	0 – 5700 min ⁻¹ / 1.0 J
Drilling capacity concrete	12 mm
Drill chuck	SDS-plus tool holder
Standard accessories	System battery 1.5 Ah, 30 min fast charger, bit holder, transport and

Net weight gross weight	1.5 kg 4.3 kg
Packing dimensions	110 x 330 x 410 mm
Packaging unit	4
Article number	45.138.10
EAN code	
	4 006825 604047





Robust metal gearbox



Simple speed setting control



LED-light





RT-RH 20/1

TC-RH 800 E







Packaging unit

Article number

EAN code

4 functions: hammer drilling / drilling /



42.584.91

Speed control electronics with r/l run




Metal depth stop



Cable clip



4 functions: hammer drilling / drilling / chiseling / chisel lock



Safety slip coupling



Speed control electronics with r/l run



Hand guard

TC-RH 900

TH-RH 1600



L	7

Mains connection	220 – 240 V ~ 50 Hz
Power rating	900 W
Speed	850 min ⁻¹
Blow rate/strength	4100 min ⁻¹ / 3.0 J
Drilling capacity concrete	26 mm
Drill chuck	SDS-plus tool holder
Standard accessories	Metal depth stop, additional handle, dust cap, transport and storage case
Net weight gross weight	4.3 kg 6.0 kg
Packing dimensions	402 x 305 x 127 mm
Packaging unit	2
Article number	42.582.37
EAN code	4 006825 593242



Mains connection	230 – 240 V ~ 50 Hz
Power rating	1600 W
Speed	800 min ⁻¹
Blow rate/strength	3900 min ⁻¹ /4.0 J
Drilling capacity concrete	32 mm
Drill chuck	SDS-plus tool holder
Standard accessories	Metal depth stop, additional handle, dust cap, transport and storage case
Net weight gross weight	7.6 kg 7.8 kg
Packing dimensions	440 x 365 x 130 mm
Packaging unit	2
Article number	42.584.78
EAN code	4 006825 593280



Sturdy, durable design



Safety slip coupling






3 functions: screw fixings, drilling, hammer drilling




Sturdy, durable design



Safety slip coupling



Vibration-absorbing handle



4 functions: hammer drilling / drilling / chiseling / chisel lock

ROTARY HAMMER

RT-RH 32



Mains connection	230 V ~ 50 Hz
Power rating	1250 W
Speed	800 min ⁻¹
Blow rate/strength	4300 min ⁻¹ / 3.5 J
Drilling capacity concrete	32 mm
Drill chuck	SDS-plus tool holder
Standard accessories	Metal denth ston, additional ha

Metal depth stop, additional handle, 3 SDS-plus drills, 2 SDS-plus chisels, dust cap, transport and storage case

Net weight gross weight	6.1 kg 9.5 kg
Packing dimensions	445 x 140 x 340 mm
Packaging unit	2

Article number EAN code 42.584.40





Vibration-absorbing handle



Metal gear head and metal depth stop



Additional drills and chisels



Rotate stop (with chisel fixing)





TE-RH 32 E



PRESS CONTROL-

JUST THE RIGHT AMOUNT OF PRESSURE EVERY TIME

Fast drilling – less effort.


The TE-RH 32 E hammer drill has a very powerful pneumatic hammer action. The rapid drilling force is generated by the machine so the user only needs to apply slight pressure. The press control visual display indicates exactly how much pressure to apply for swift progress.

Fewer vibrations – less strain.

Excessive pressure does not speed up the drilling rate but only causes unnecessary vibrations. The press control function makes light work of drilling, making it more pleasant and less tiring for the user.

Less pressure - longer service life

The ability to control the pressure also reduces machine and tool wear. This lengthens the service life of the machine to a significant extent.





Vibration absorption with press control



Electronic control system for gentle drilling



2 status LEDs: ready for operation and service (brush wear)



4 functions: hammer drilling / drilling / chiseling / chisel lock



DEMOLITION HAMMER

TE-DH 1027

TE-RH 38 E



Mains connection	220 – 240 V ~ 50 Hz
Power rating	1050 W
Speed	0 – 500 min ⁻¹
Blow rate/strength	0 - 4100 min ⁻¹ / 9.0 J
Drilling capacity concrete	38 mm
Drill chuck	SDS-max tool holder
Standard accessories	Metal depth stop, additional handle, dust cap, transport and storage case
Notice into I was a mainte	6 0 ha 0 F ha
Net weight gross weight	6.9 kg 9.5 kg
Packing dimensions	452 x 133 x 345 mm
Packaging unit	2
Article number	42.579.50

EAN code





Vibration absorption with press control



2 status LEDs: ready for operation and service (brush wear)



Speed electronics for finely dosed power generation



Powerful – for drilling holes of up to \emptyset 38 mm



Aluminum alloy gearbox



Simple chisel adjustment function on drill chuck



Vibration-absorbing handle



Additional handle with 360° adjustment function

((

TC-MX 1100 E


Mains connection	230 V ~ 50 Hz
Power rating	1050 W
Gears	1-speed gearbox
Speed	0 – 550 min ⁻¹
Mixing tool mount	13 mm drill chuck
Standard accessories	Additional handle, spiral stirrer for paint, etc. Ø 58 mm, I = 530 mm
Net weight gross weight	3.3 kg 3.7 kg
Packing dimensions	315 x 255 x 100 mm
Packaging unit	5
Article number	42.585.17
EAN code	4 006825 604160





 $\label{thm:continuous} Universal \ application - for \ stirring \ and \ drilling$





Powerful motor for high mixing output



Thanks to additional handles and soft grip it's comfortable to use



Large ergonomic soft grip surfaces



Practical handle design to stand the tool upright when not in use



Electronic speed control with constant electronic control



Shaft mount on the gear neck for stationary $% \left\{ \left\{ 1\right\} \right\} =\left\{ 1\right\} =$ operation

PAINT AND MORTAR MIXER

TE-MX 1600-2 CE



Mains connection	220 – 240 V ~ 50 Hz
Power rating	1600 W
Gears	2-speed gearbox
Speed	0 - 460 min ⁻¹ / 0 - 750 min ⁻¹
Mixing tool mount	M14
Standard accessories	1 spiral-mixing tool for mortar Ø 133 mm, 2 open-ended spanners
Net weight gross weight	3.7 kg 6.0 kg

Packaging unit Article number EAN code

Packing dimensions



325 x 325 x 210 mm



2-speed gearing to select optimum speed for the consistency of the mixture.



Practical handle design to stand the tool upright when not in use




Electronic speed control with constant electronic control



Constant electronic control for zero speed loss even under load





CONSTANT ELECTRONIC CONTROL –CRUISE CONTROL FOR POWER TOOLS

Always on full power – for simpler and better mixing.

Dynamic speed control – for zero speed loss even under load. This guarantees a very even mixture regardless of the consistency of the substances being mixed. Whether paint or adhesive, bitumen or mortar – perfect results every time.









Extensive safety package: restart safeguard, softstart function and overload cut-out



Greatly reduced vibrations thanks to separation of motor and gearing.



Slimline design for comfortable and ergonomic operation



Lightest angle grinder in its class









TC-AG 115

RT-AG 115



	CE
Mains connection	230 V ~ 50 Hz
Power rating	500 W
Speed	12000 min ⁻¹
Disc diameter	115 mm
Standard accessories	Кеу
	Cutting disc not included
Net weight gross weight	1.7 kg 1.8 kg
Packing dimensions	297 x 95 x 120 mm
Packaging unit	6
Article number	44.306.18
EAN code	4 006825 603279





Low-profile gear head enables the user to reach areas which are difficult to access

The additional handle can be set to two

positions for different working positions



Spindle lock for easy disc change





Lightweight and compact design



Disc guard quick adjust



Cable clip



Soft grip



Key in additional handle

TE-AG 115/600

TE-AG 115



Mains connection	230 V ~ 50 Hz
Power rating	600 W
Speed	11000 min ⁻¹
Disc diameter	115 mm
Standard accessories	Key (storage compartment in additional handle)
	Cutting disc not included
Net weight gross weight	1.9 kg 2.5 kg
Packing dimensions	325 x 130 x 125 mm
Packaging unit	6
Article number	44.308.55
EAN code	







Lightweight and compact design



Cable clip





Key in additional handle



Disc guard quick adjust



Cable clip



The additional handle can be set to three positions for different working positions.



Key in additional handle

TC-AG 125



4 006825 608373





TC-AG 125 KIT

Item identical to TC-AG 125,
but including 2 diamond cutting
discs and additional cutting
disc guard

EAN code

TE-AG 125/750 KIT
Item identical to TE-AG 125/750,
but including 1 diamond cutting
disc and additional cutting disc
guard

EAN code

TS 115/125 for angle grinders with wheel diameters of 115 and 125 mm

Art. No. 44.306.24

www.kwb.eu



Packaging unit

Article number

EAN code

44.306.19

Low-profile gear head enables the user to reach areas which are difficult to access



The additional handle can be set to two positions for different working positions.



Spindle lock for easy disc change



Lightweight and compact design

TE-AG 125/750

RT-AG 125/1





Mains connection	230 V ~ 50 Hz
Power rating	750 W
Speed	11000 min ⁻¹
Disc diameter	125 mm
Standard accessories	Key (storage compartment in additional handle)
	Cutting disc not included
Net weight gross weight	2.2 kg 2.6 kg
Packing dimensions	335 x 145 x 120 mm
Packaging unit	6
Article number	44.308.80
EAN code	4 006825 583267



Mailis Collifection	230 V ~ 30 HZ
Power rating	1010 W
Speed	12000 min ⁻¹
Disc diameter	125 mm
Standard accessories	Key (storage compartment in additional handle)
	Cutting disc not included
N. A	221-1271-
Net weight gross weight	2.2 kg 2.7 kg
Packing dimensions	420 x 103 x 115 mm
Packaging unit	6
Article number	44.305.60
EAN code	4 006825 537284



Disc guard quick adjust



Flat metal gear head



Disc guard quick adjust



Spindle lock



Soft grip



Key in additional handle



Soft grip



Key in additional handle

TE-AG 125 CE



electronic control



With constant electronic control

CONSTANT ELECTRONIC CONTROL –CRUISE CONTROL FOR POWER TOOLS

Always on full power.

Dynamic speed control – for zero speed loss even under load.

Better - safer - faster.

The constant electronic control guarantees consistent speed and smooth cutting and grinding action. The result is better, the process is safer, and progress is faster.

CUTTING STAND TS 115/125 for angle grinders with wheel diameters of 115 and 125 mm

Art. No. 44.310.40 PU 4









	C€
Mains connection	230 V ~ 50 Hz
Power rating	1100 W
Speed	3000 - 11000 min ⁻¹
Disc diameter	125 mm
Standard accessories	Key (storage compartment in additional handle)
	Cutting disc not included
Net weight gross weight	2.5 kg 3.0 kg
Packing dimensions	440 x 140 x 125 mm
Packaging unit	6
Article number	44.308.60

EAN code







Disc guard quick adjust







Softgrip und cable clip

TE-AG 230/2000

TE-AG 230











Soft start



Disc guard quick adjust



Soft start







Cable clip



Adjustable main grip



Anti-vibration main grip and soft grip




TH-MA 1300

TC-BJ 900



Mains connection	230 V ~ 50 Hz
Power rating	1320 W
Speed	9000 min ⁻¹
Cuting disc	Ø 125 x Ø 22.2 mm
Slot depth / Slot width	8 – 30 mm / 8 – 26 mm
Standard accessories	Key for changing disc, transport and storage case
Net weight gross weight	4.9 kg 6.3 kg
Packing dimensions	390 x 230 x 270 mm
Packaging unit	3
Article number	43.507.30
EAN code	





Suitable for plaster, brickwork, aerated concrete and plasterboard



Dust emissions greatly reduced



 $Overload\ protected$



Soft start



Infinitely variable angle adjustment from $0^{\circ}\, to\, 90^{\circ}$



Cutting depth up to 14 mm - suitable for biscuit dowel types 0/10/20



TC-RO 1155 E

TE-RO 1255 E











	7.7
Mains connection	230 – 240 V ~ 50 Hz
Power rating	1100 W
Speed	11000 – 30000 min ⁻¹
Stroke height	55 mm
Clamp	6 and 8 mm
Standard accessories	Parallel guide, compass, copy sleeve, key, clamp (6/8 mm), dust extraction adapter, chip shield
Net weight gross weight	3.0 kg 4.1 kg
Packing dimensions	287 x 144 x 230 mm
Packaging unit	4
Article number	43.504.70
EAN code	

Mains connection	230 V ~ 50 Hz
Power rating	1200 W
Speed	11000 – 30000 min ⁻¹
Stroke height	55 mm
Clamp	6 and 8 mm
Standard accessories	Parallel guide, compass, copy sleeve, key, clamp (6/8 mm), dust extraction adapter, chip shield
Net weight gross weight	3.2 kg 4.4 kg
Packing dimensions	280 x 278 x 172 mm
Packaging unit	4
Article number	43.504.90
EAN code	



Chip shield



Precision depth adjustment



Chip shield



Precision depth adjustment with revolver stop



Depth adjustment with revolver stop



Speed control electronic



Soft grip



Cable clip

ELECTRIC PLANER

TE-PL 850



L	7

Mains connection	230 V ~ 50 Hz
Power rating	850 W
Speed	15000 min ⁻¹
Chip depth / planing width	0 – 3 mm / 82 mm
Rebate depth	0 – 18 mm
Standard accessories	Parallel guide, rebate depth stop, dust extraction adapter
	24112
Net weight gross weight	3.6 kg 4.0 kg
Packing dimensions	370 x 185 x 200 mm
Packaging unit	4
Article number	43.452.70
EAN code	4 006825 537567



Chip ejection to the left or right



Automatic park rest



Blade and tool depot



Rebate depth stop









CORDLESS PENDULUM JIGSAW

TE-JS 18 Li

SOLO





Special stroke makes exact or particularly fast cuts possible



Perfect view of the workpiece: Dust blow-off function and LED lamp



Universal saw blade holder / tool-free saw blade change



Plastic insert greatly reduces splintering on the workpiece surface









www.kwb.eu

TC-JS 60

TC-JS 80



	()
Mains connection	230 V ~ 50 Hz
Power rating	410 W
Bevel cuts, max.	45°
Blade speed	500 – 3000 min ⁻¹
Cutting depth (wood/plastic/steel)	60 / 10 / 6 mm
Pendulum action	-
Stroke height	18 mm
Standard accessories	1 saw blade, dust extraction adapter
Net weight gross weight	1.6 kg 1.9 kg
Packing dimensions	240 x 75 x 210 mm
Packaging unit	10
Article number	43.211.17
EAN code	4 006825 599657



Mains connection	230 V ~ 50 Hz
Power rating	600 W
Bevel cuts, max.	45°
Blade speed	800 – 3000 min ⁻¹
Cutting depth (wood/plastic/steel)	80 / 20 / 10 mm
Pendulum action	4 levels (3 + 0)
Stroke height	18 mm
Standard accessories	1 saw blade, parallel guide, dust extraction adapter
Net weight gross weight	2.1 kg 2.4 kg
Packing dimensions	260 x 76 x 230 mm
Packaging unit	10
Article number	43.211.16
EAN code	4 006825 599640



Electronic speed control for sawing a range of materials



Versatile cutting up to 45°




Clear view of cutting area



XL grip areas



Pendulum action ensures rapid sawing progress



Electronic speed control for sawing a range of materials



Versatile cutting up to 45°



XL grip areas

TH-JS 85

RT-JS 85



	23-bas hay
Mains connection	230 V ~ 50 Hz
Power rating	620 W
Bevel cuts, max.	45°
Blade speed	800 – 3000 min ⁻¹
Cutting depth (wood/plastic/steel)	85 / 12 / 8 mm
Pendulum action	4 levels (3 + 0)
Stroke height	20 mm
Standard accessories	Parallel guide, dust extraction adapter, 1 saw blade, chip guard, removable workpiece guard, transport and storage case
Net weight gross weight	2.0 kg 3.2 kg
Packing dimensions	340 x 286 x 98 mm
Packaging unit	6
Article number	43.211.40
EAN code	4 006825 576573





Blade change without tools

Chip blower function can be switched off



up to 45°



Removable workpiece guard



Saw blade depot



Blade change without tools



Adjustment without tools for bevel cuts up to 45°



LED lamp

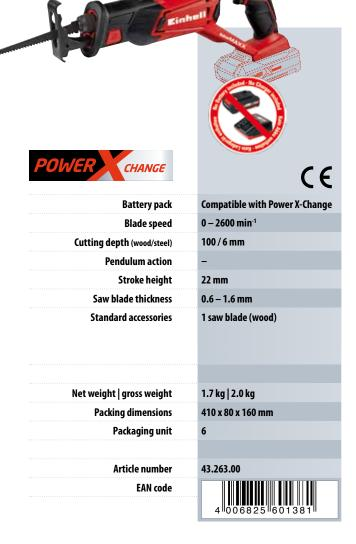
PENDULUM JIGSAW TE-JS 100


TE-AP 18 Li

SOLO



Mains connection	230 V ~ 50 Hz
Power rating	750 W
Bevel cuts, max.	45°
Blade speed	800 – 3000 min ⁻¹
Cutting depth (wood/plastic/steel)	100/12/10 mm
Pendulum action	4 levels (3 + 0)
Stroke height	23 mm
Standard accessories	Parallel guide, dust extraction adapter, 1 saw blade, chip guard, cutting line guide, transport and storage case
Net weight gross weight	2.3 kg 4.3 kg
Packing dimensions	415 x 310 x 100 mm
Packaging unit	5
Article number	43.211.60
EAN code	4 006825 581515





Removable cutting line guide



Universal blade holderwithout tools



Adjustment without tools for bevel cuts up to 45°



LED lamp



For universal use in gardens, workshops and on building sites



The unrivaled Triathlon motor — power, speed and endurance




No tools required to change saw blade and adjust soleplate

TC-AP 650 E

TE-AP 1050 E



	C€
Mains connection	230 – 240 V ~ 50 Hz
Power rating Power rating	650 W
Blade speed	500 – 3000 min ⁻¹
Cutting depth (wood/steel)	150/10 mm
Pendulum action	
Stroke height	20 mm
Saw blade thickness	0.5 – 1.4 mm
Standard accessories	1 saw blade (wood)
Net weight gross weight	2.8 kg 3.2 kg
Packing dimensions	490 x 180 x 80 mm
Packaging unit	5
Article number	43.261.41
EAN code	4 006825 585292





Electronic stroke speed control

Blade change without tools



Ergonomic, slim design with soft grip



Toolless soleplate adjustment for optimum blade use



With pendulum action for rapid progress





Blade change without tools



Toolless soleplate adjustment for optimum blade use

CORDLESS HAND-HELD CIRCULAR SAW





FAMILY



Simple, tool-free adjustment of cut depth and angle





Compact, handy and ergonomic design



Compatible with Einhell guide rail system

MINI HAND-HELD CIRCULAR SAW

TC-CS 860/1 KIT

WITH GUIDE RAIL



Mains connection	230 – 240 V ~ 50 Hz
Power rating	450 W
ldling speed	6000 min ⁻¹
Cutting depth	23 mm
Saw blades	Ø 85 x Ø 10 mm
Standard accessories	Three-part guide rail (1.2 m), 2 saw blades (wood/plastic), 1 diamond cutting wheel (tiles), key for changing the saw blade, dust extraction adapter, parallel guide, transport and storage case
Net weight gross weight	2.0 kg 3.6 kg
Packing dimensions	370 x 133 x 265 mm

43.309.93

Packaging unit

Article number EAN code



For high-precision plunge cuts



Three-part guide rail guarantees perfect cuts



Cutting depth limit



Infinitely adjustable cutting depth









TH-CS 1200/1



CE

Mains connection	230 V ~ 50 Hz
Power rating	1230 W
Idling speed	5000 min ⁻¹
Cutting depth 90° / 45°	55 mm / 37 mm
Saw blade	Ø 160 x Ø 16 mm, t 24
Standard accessories	Parallel guide, key for changing the saw blade
Net weight gross weight	3.7 kg 4.5 kg
Packing dimensions	350 x 255 x 370 mm
Packaging unit	4
Article number	43.309.36
EAN code	4 006825 593297



Toolless cutting depth adjustment



Angular cuts of up to 45°



Ergonomic, large handle



Splitting wedge provides high level of user safety



HAND-HELD CIRCULAR SAW

TE-CS 165





High-performance motor and special saw blade for rapid and precise cutting



Additional ergonomic handle with soft grip



Simple, tool-free adjustment of cut depth and angle



Compatible with Einhell guide rail system





HAND-HELD CIRCULAR SAW

TC-CS 1400

TE-CS 190

 ϵ







Mains connection	230 V ~ 50 Hz
Power rating	1400 W
ldling speed	5200 min ⁻¹
Cutting depth 90° / 45°	66 mm / 45 mm
Saw blade	Ø 190 x Ø 30 mm, t 24
Standard accessories	Parallel guide, key for changing the saw blade
Net weight gross weight	4.3 kg 5.2 kg
Packing dimensions	355 x 255 x 270 mm
Packaging unit	4
Article number	43.309.37
EAN code	4 006825 593310

Mains connection	230 V ~ 50 Hz
Power rating	1500 W
Idling speed	5500 min ⁻¹
Cutting depth 90° / 45°	66 mm / 48 mm
Saw blade	Ø 190 x Ø 30 mm, t 24
Standard accessories	Parallel guide, key for changing the saw blade, dust extraction adapter
Net weight gross weight	5.2 kg 6.5 kg
Packing dimensions	237 x 270 x 268 mm
Packaging unit	2
Article number	43.309.70
EAN code	4 006825 577037



Soft start



Toolless cutting depth adjustment



Ergonomic, large handle



Splitting wedge provides high level of user safety



LED illumination of the sawing point



Splitting wedge provides high level of user safety



Additional marking of the sawing line



Compatible with Einhell guide bar system





TE-MG 12 Li





Various tools for different jobs



Velcro fastening for a quick change



1h high-speed charger with Einhell Battery Management System



Speed control electronic



MULTIMAXX CORDLESS

RT-MG 10,8 Li WITH 2ND BATTERY PACK



Battery pack	10.8 V / 1300 mAh / Li-lo
Oscillating speed	10000 – 34000 min ⁻¹
Abrasive paper size	93 x 93 x 93 mm
Oscillating angle	3°
Charging time	3 h
Standard accessories	2nd battery pack, charge

blade, scraper, sanding disc, TCT cutting disc for tile gaps, 6 papers, transport and storage case

Net weight gross weight	
	Packing dimensions
	Packaging unit

0.8 kg | 2.6 kg 320 x 85 x 250 mm

Article number EAN code 44.650.30





Comprehensive range of accessories



Velcro fastening for a quick change



Slim design



Speed control electronic





TE-MG 200 CE





Mains connection	220 - 240 V ~ 50 Hz
Power rating	220 Watt
Oscillating speed	11000 – 19000 min ⁻¹
Abrasive paper size	93 x 93 x 93 mm
Oscillating angle	3.2°
Standard accessories	Plunge-cut saw blade for wood, scraper, triangular grinding/sanding plate, 1 sanding blade, dust extrac- tion adapter

Net weight gross weight	1.2 kg 1.7 kg
Packing dimensions	330 x 82 x 110 mm
Packaging unit	8
Article number	44.650.90
EAN code	4 006825 606607





Speed control electronics



Softgrip







Comprehensive range of accessories



Soft start function and constant electronic speed control



Slim design



Dust extraction



Slim design



12 positions

GRINDING AND ENGRAVING TOOL

TC-MG 135 E



Mains connection	230 V ~ 50 Hz
Power rating	135 W
Speed	10000 - 32000 min ⁻¹
Oscillating circuit	Ø 0.5 / 1.6 / 2.4 / 3.2 mm
Standard accessories	Flexible shaft 1 m, telescopic stand rod, 189 pcs. accessory set for drilling polishing, grinding, cutting and milling, transport and storage case

Net weight gross weight	0.7 kg 2.5 kg
Packing dimensions	340 x 218 x 125 mm
Packaging unit	6
Article number	44.191.69
EAN code	



Speed control electronics



Spindle lock



Soft grip



Telescopic stand rod and flexible shaft







TC-DS 19

TE-DS 20 E







Velcro fastening for a quick change



Ergonomic, slim design



Perfect ergonomics and low vibrations



Soft grip



Long durability



Incl. 3 abrasive papers



With Velcro fastening for standard abrasive paper



Speed control electronic

CORDLESS MULTI SANDER

TE-0S 18 Li

TH-OS 1016



Oscillating circuit	1.6 mm
Sanding area	104 cm ²
Abrasive paper size	150 x 150 x 100 mm
Standard accessories	6 abrasive paper (3x 120 K, 3x 240 K), dust extractor adapter
Net weight gross weight	0.8 kg 1.1 kg
Packing dimensions	240 x 110 x 144 mm
Packaging unit	8
Article number	44.607.10
EAN code	4 006825 602609





With "Extreme Fix" Velcro fastening for quick and secure fastening of abrasive paper



Soft grip molded to the palm of the hand



Efficient dust extractor and filter box for Robust solid metal impeller for smooth added cleanliness and quiet action



Velcro fastening for a quick change



Perfect ergonomics



Practical design for multiple applications



Low-dust operation

MULTI SANDER

TE-OS 1320

RT-OS 13 Kit







With Velcro fastening for standard abrasive paper



Perfect ergonomics



Dust collection box with filter Soft grip and cable clip



Perfect ergonomics



Dust collection box with filter



With Velcro fastening for standard abrasive paper



Soft grip and cable clip

MULTI SANDER

RT-XS 28





Changeable sanding disc





Dust collection box with filter



Adjustable additional handle

















XL grip areas



Compact easy-to-use design



Incl. dust extraction adapter



TE-OS 2520 E

RT-OS 30



	@ \$ (E
Mains connection	230 V ~ 50 Hz
Power rating	300 W
Vibrations	14000 – 22000 min ⁻¹
Oscillating circuit	2.0 mm
Sanding area	115 x 227 mm
Abrasive paper size	115 x 280 mm (115 x 230 with Velcro)
Standard accessories	1 abrasive paper (P120), dust extractor adapter, dust collection box
Net weight gross weight	2.4 kg 2.9 kg
Packing dimensions	348 x 193 x 118 mm
Packaging unit	6
Article number	44.605.50
EAN code	4 006825 537550



Packing dimensions

Packaging unit

Article number EAN code

Universal paper-fixing system



430 x 139 x 255 mm

44.606.20

Robust aluminum sole plate



Compact easy-to-use design Dust collection box with filter



Speed control electronics



Dust collection box with filter



Fixation with/without Velcro fastening



Softgrip and cable clip

TC-RS 38 E

TE-RS 40 E



Mains connection	230 V ~ 50 Hz
Power rating	380 W
Vibrations	12000 – 26000 min ⁻¹
Oscillating circuit	2.0 mm
Sanding area	Ø 125 mm
Abrasive paper size	Ø 125 mm
Standard accessories	Dust collection bag, 1 abrasive paper
Net weight gross weight	2.0 kg 2.2 kg
Packing dimensions	305 x 123 x 188 mm
Packaging unit	10
Article number	44.621.65
EAN code	4 006825 603811



Mains connection	230 V ~ 50 Hz
Power rating	400 W
Vibrations	12000 - 24000 min ⁻¹
Oscillating circuit	2.5 mm
Sanding area	Ø 125 mm
Abrasive paper size	Ø 125 mm
Standard accessories	Dust collection box, transport and storage case
Net weight gross weight	2.1 kg 3.7 kg
Packing dimensions	437 x 148 x 260 mm
Packaging unit	4
Article number	44.620.00
EAN code	



Simple and fast sandpaper attachment

Practical dust catch bag for maximum

cleanliness







Rotary motion achieves a high rate of material removal



Speed control electronics



Dust collection box with filter



Durable sturdy construction



Rotary motion achieves a high rate of material $\,$ removal

TC-BS 8038

TE-BS 8540 E







Easy, tool-free belt change

Ergonomically designed for a secure hold



Precise belt adjustment



Rotary motion achieves a high rate of material removal



Variable belt speed



Folding front cover



Adjustable additional handle



Dust collection box with filter

Note: For safe handling of the products please refer to the instruction in the operating manual.

DRYWALL POWER SANDER



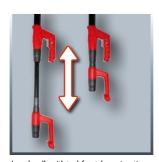


Article number EAN code

Movable grinding head — adjusts to any pitch and angle



Collapsible long handle — folded in for storage and folded out ready for use in an instant



42.599.30

Long handle with tool-free telescopic action — carrying out work on high walls is no problem



Stand specially designed to prevent kinks from forming in the suction hose

CORDLESS TACKER

TC-CT 3,6 Li





NEW!

((

3.6 V / 1300 mAh / Li-lon
30
6 - 14 mm
53
0.75 mm
11.4 mm
3 - 5 h
Incl. 1000 staples, battery charger, metal box
0.9 kg 1.5 kg
189 x 184 x 131 mm
6
42.578.80
4 006825 607291



Integrated lithium-ion battery



Ergonomic handle with soft grip



A safety lug ensures that staples are released only in working position



Well visible magazine level indication








TC-HA 2000/1



	CE
Mains connection	230 / 240 V ~ 50 Hz
Power rating	max. 2000 W
Air flow temperature	1st setting: 300 l/min 350 °C 2nd setting: 500 l/min 550 °C
Standard accessories	Wide jet nozzle, reducer nozzle
Net weight gross weight	0.7 kg 0.9 kg
Packing dimensions	240 x 82 x 240 mm
Packaging unit	10
Article number	45.201.84
EAN code	4 006825 602227



Safe operation thanks to overheating guard



Safe stand in case of stationary operation



Including wide jet nozzle, reducer nozzle



With two-step switch (2 heat settings / 2 air settings)



TH-HA 2000/1

TE-HA 2000 E



Mains connection	230 / 240 V ~ 50 Hz
Power rating	max. 2000 W
Air flow temperature	1st setting: 300 l/min 350 °C 2nd setting: 500 l/min 550 °C
Standard accessories	4 nozzles, 1 paint scraper, transport and storage case
Net weight gross weight	0.7 kg 1.6 kg
Packing dimensions	296 x 85 x 272 mm
Packaging unit	10
Article number	45.201.79
EAN code	4 006825 593235



	··
Mains connection	220 – 240 V ~ 50 Hz
Power rating	max. 2000 W
Air flow temperature	1st setting: 250 l/min 50°C 2nd setting: 250 l/min 50 – 550°C 3rd setting: 500 l/min 50 – 550°C
Standard accessories	4 nozzles (1x reflector nozzle, 1x wide jet nozzle, 1x reducer nozzle, 1x glass protection nozzle), transport and storage case
Net weight gross weight	0.9 kg 2.2 kg
Packing dimensions	358 x 112 x 280 mm
Packaging unit	5
Article number	45.201.95
EAN code	4 006825 602678



Safe operation thanks to overheating guard

Wide range of accessories



Safe stand in case of stationary operation



With two-step switch (2 heat settings / 2 air settings)



Safe stand in case of stationary operation



Temperature display with adjustment dial



 ${\sf Cold\, setting-for\, faster\, nozzle\, change}$



Wide range of accessories



STATIONARY SAWS FROM EINHELL

THE RIGHT TOOL FOR EVERY JOB!



CROSSCUT AND MITER SAWS

The right tool for every project...

Einhell crosscut saws provide impressive saw blade quality. They make the cut with ease in all DIY applications. Einhell supplies crosscut and miter saws and crosscut and miter saws with drag function that make short work of even wide workpieces.



Crosscut and miter saws with drag function

... and all with optimum features!

The large selection of crosscut and miter saws with or without drag function has the right machine for everyone. And all of them come with...

support or X-Tend

Secure support for longer workpieces: specially shaped metal rail or Einhell's own X-Tend aluminum supports with one-handed operation.

LED light and

Work safely, accurately and

fast - even in difficult light

conditions.



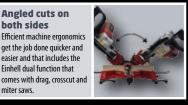
miter saws

Clean air in the workplace the dust bag supplied with the saw helps to create a more pleasant and healthie environment. Connections to the extractor system are

Angled cuts on

easier and that includes the Einhell dual function that

both sides



Dust bag always provided.



BENCH-TYPE CIRCULAR SAWS

The right tool for every project ...

Einhell saws meet every DIY enthusiast's needs and cover an extremely wide range of applications: The Einhell range provides semi-stationary bench-type circular saws, bench-type circular saws with a base frame, format circular saws and bench-type circular saws with or without AC connection and handy accessories such as a slide and equipment for extracting dust and chips.



... and all with optimum features!

The large selection of Einhell bench-type circular saws has the perfect machine for any project. And all of them come with ...



Maximum work area ...

and a minimum transport size. Einhell saws go large for working and shrink for transport and storage.



Ideal adjustment options ...

.. for all designated applications. Clean and safe cuts in any application.



Dust extraction

The ability to extract dust directly at the machine with a wet and dry vacuum cleaner provides for a clean and safe workplace.





CROSSCUT AND MITRE SAW WITH TABLE

TC-MS 2112 T



	CE
Mains voltage	230 V ~ 50 Hz
Rating	1200 W S1
Speed	4500 min ⁻¹
TCT saw blade	Ø 210 x Ø 30 mm
Number of teeth	24
Swiveling range	-45° to +45°
Mitre cut	0° to +45° to the left
Max. cutting width	120 x 55 mm (at 90°)
Net weight gross weight	11.0 kg 14.2 kg



Packing dimensions
Packaging unit
Article number

EAN code

2 in 1: Crosscut saw and bench-type circular saw function



425 x 405 x 305 mm

43.003.17



Variable cutting height



TCT saw blade in professional quality

CROSSCUT AND MITER SAW WITH TABLE

TC-MS 2513 T



Mains voltage	230 V ~ 50 Hz
Rating	1800 W S1
Speed	4500 min ⁻¹
TCT saw blade	Ø 250 x Ø 30 mm
Number of teeth	36
Swiveling range	-45° to +45°
Mitre cut	0° to +45° to the left
Max. cutting width	130 x 75 mm (at 90°)

Net we	eight gross weight
F	Packing dimensions
	Packaging unit
	Article number
	EAN code

13.5 kg | 15.5 kg 545 x 470 x 375 mm 1 43.003.45







Variable cutting height



Precise angular cuts



TCT saw blade in professional quality



You will find an extensive range of saw blades and other accessories at:



www.kwb.eu





Mains voltage	230 V ~ 50 Hz
Rating	1600 W S6 40%
Speed	5000 min ⁻¹
TCT saw blade	Ø 210 x Ø 30 mm
Number of teeth	48
Swiveling range	-45° to +45°
Mitre cut	0° to 45° to the left
Max. cutting width	120 x 55 mm (at 90°)

Net weight | gross weight Packing dimensions Packaging unit Article number EAN code 7.4 kg | 8.7 kg 480 x 320 x 290 mm

43.002.95

4 006825 584929



Precise angular cuts



Secure fastening of the workpieces



Easy saw blade change



TCT saw blade in professional quality



TC-MS 2513 L

TE-MS 2112 L



	905 G 1915
Mains voltage	230 V ~ 50 Hz
Rating	1400 W S6 20%
Speed	5000 min ⁻¹
TCT saw blade	Ø 210 x Ø 30 mm
Number of teeth	48
Swiveling range	-47° bis +47°
Mitre cut	0° to 45° to the left
Max. cutting width	120 x 60 mm (at 90°)
Net weight gross weight	8.7 kg 10.3 kg
Packing dimensions	540 x 380 x 340 mm
Packaging unit	1
Article number	43.008.40

EAN code





Precise angular cuts



Includes laser and LED illumination of the cutting area (mains-powered)



Secure fastening of the workpieces



TCT saw blade in professional quality



Precise angular cuts



Secure fastening of the workpieces



Includes laser (mains-powered) for precise guidance while cutting



TCT saw blade in professional quality

TC-SM 2131 Dual

TE-SM 2131 Dual



EAN code





Integrated drag function for wide workpieces



Precise angular cuts



Includes laser (mains-powered) for precise guidance while cutting



TCT saw blade in professional quality



Integrated drag function for wide workpieces



Includes laser (mains-powered) for precise guidance while cutting



Precise angular cuts



TCT saw blade in professional quality

TC-SM 2534 Dual



Mains voltage	230 V ~ 50 Hz	
Rating	2350 W S6 25%	
Speed	4000 min ⁻¹	
TCT saw blade	Ø 250 x Ø 30 mm	
Number of teeth	48	
Swiveling range	-45° to +45°	
Mitre cut	-45° to +45°	
Max. cutting width	340 x 75 mm (at 90°)	
Net weight gross weight	16.1 kg 19.5 kg	
Packing dimensions	800 x 575 x 455 mm	

_	
Rating	2350 W S6 25%
Speed	4000 min ⁻¹
TCT saw blade	Ø 250 x Ø 30 mm
Number of teeth	48
Swiveling range	-45° to +45°
Mitre cut	-45° to +45°
Max. cutting width	340 x 75 mm (at 90°)
Net weight gross weight	16.1 kg 19.5 kg
Packing dimensions	800 x 575 x 455 mm
Packaging unit	1
Article number	43.008.25
EAN code	4 006825 584943



Integrated drag function for wide workpieces



Includes laser (mains-powered) for precise guidance while cutting



Precise angular cuts



TCT saw blade in professional quality



Mains voltage	230 V - 240 V ~ 50 Hz
Rating	1800 W
Speed	5100 min ⁻¹
TCT saw blade	Ø 250 x Ø 30 mm
Number of teeth	48
Swiveling range	-47° to +47°
Mitre cut	-45° to +45°
Max. cutting width	310 x 90 mm (at 90°)
Net weight gross weight	15.8 kg 18.3 kg
Packaging unit	905 x 606 x 365 mm
Packaging unit	1
Article number	43.008.70
EAN code	



Integrated drag function for wide workpieces



Includes laser (mains-powered) for precise guidance while cutting



Precise angular cuts



TCT saw blade in professional quality

TC-TS 820

RT-TS 920



Mains voltage	230 V ~ 50 Hz
Rating	800 W S2 10 min
Speed	2950 min ⁻¹
Maximum cutting height	45 mm (90°), 35 mm (45°)
TCT saw blade	Ø 200 x Ø 16 mm 24 teeth
Swiveling range	0° to 45° to the left
Bench size	500 x 335 mm
Net weight gross weight	11.6 kg 12.7 kg
Packing dimensions	520 x 355 x 335 mm

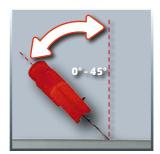
43.404.10

Packaging unit

Article number

EAN code





Saw blade adjustment (angle)



Parallel guide with two stop heights



TCT saw blade Chip extractor



Saw blade adjustment (height and angle)





TCT saw blade



Chip extractor

RT-TS 1221



	@ (E
Mains voltage	230 - 240 V ~ 50 Hz
Rating	1200 W
Speed	4800 min ⁻¹
Maximum cutting height	48 mm (90°), 45 mm (45°)
TCT saw blade	Ø 210 x Ø 30 mm 24 teeth
Swiveling range	0° bis 45° to the left
Bench size (without extension)	525 x 400 mm
Bench size max.	525 x 620 mm
Net weight gross weight	13.4 kg 17.9 kg
Packing dimensions	580 x 455 x 340 mm
Packaging unit	1

Article number EAN code 43.407.41



Mains voltage	220 - 240 V ~ 50 Hz
Rating	2000 W S6 25%
Speed	5000 min ⁻¹
Maximum cutting height	85 mm (90°), 48 mm (45°)
TCT saw blade	Ø 250 x Ø 30 mm 24 teeth
Swiveling range	0° bis 45° to the left
Cross stop tiltable	-60° to +60°
Bench size max.	640 x 487 mm

Net weight gross weigh	t
Packing dimension	s
Packaging uni	t
Article numbe	r
EAN cod	e

19.7 kg | 22.2 kg 710 x 560 x 320 mm 1

43.405.30





Saw blade adjustment (height and angle)



Bench extension




TCT saw blade



Chip extractor



Parallel guide and cross stop individually adjustable



Blade height and angle are easy to adjust



2in1 saw blade adjustment (height, angle $0^{\circ}\text{-}45^{\circ}$)2 in 1 saw blade adjustment



Connection for vacuum extraction system Ø 36 mm

TC-TS 2025 U WITH BASE FRAME AND BENCH EXTENSION

NEW!

	C€
Mains voltage	220 - 240 V ~ 50 Hz
Rating	2000 W S6 25%
Speed	5000 min ⁻¹
Maximum cutting height	85 mm (90°), 48 mm (45°)
TCT saw blade	Ø 250 x Ø 30 mm 24 teeth
Swiveling range	0° bis 45° to the left
Cross stop tiltable	-60° to +60°
Bench size max.	640 x 487 (887) mm
	**
	**
Net weight gross weight	20.2 kg 22.7 kg
Packing dimensions	710 x 560 x 320 mm
Packaging unit	1
Article number	43.405.40
EAN code	



mains voitage	230 - 240 V ~ 30 HZ
Rating	1800 W S6 40%
Speed	6000 min ⁻¹
Maximum cutting height	75 mm (90°), 53 mm (45°)
TCT saw blade	Ø 250 x Ø 30 mm 24 teeth
Swiveling range	0° to 45° to the left
Cross stop tiltable	-60° to +60°
Bench size max.	610 (930) x 445 (945) mm
Net weight gross weight	25.3 kg 27.5 kg
Packing dimensions	730 x 590 x 360 mm
Packaging unit	1
Article number	43.405.60
EAN code	



Incl. parallel guide and cross stop



Blade height and angle are easy to adjust



Bench width extension for wide workpieces



Practical holder for blade and tool



2 in 1 saw blade adjustment (height and angle)



Parallel guide with eccentric clamp and additional cross stop



Optimized for wide and long workpieces



Extra-sturdy base frame with compensation feature for uneven floors

TABLE SAW WITH FORMAT FUNCTION

TE-CC 1825 U

WITH BASE FRAME



Mains voltage	230 V ~ 50 Hz
Rating	1800 W S6 40%
Speed	4500 min ⁻¹
Maximum cutting height	75 mm (90°), 53 mm (45°)
TCT saw blade	Ø 250 x Ø 30 mm 48 teeth
Swiveling range	-2° to 47° to the left
Bench size max.	625 x 740 (1090) mm
Sliding table size	625 x 150 mm
Slide length	770 mm
Net weight gross weight	27.1 kg 31.8 kg
Packing dimensions	800 x 750 x 340 mm
Packaging unit	1
Article number	43.405.50

EAN code





Operating slide for precise cross cuts



Bench extension with XXL stop bar



Saw blade adjustment (height and angle)



Multi-function stop



2 in 1 saw blade adjustment (height and angle)



Easy transport



Bench length extension



Easy transport

TE-TS 2231 U



Mains voltage	230 V ~ 50 Hz
Rating	2200 W S6 20%
Speed	2800 min ⁻¹
Maximum cutting height	83 mm (90°), 50 mm (45°)
TCT saw blade	Ø 315 x Ø 30 mm 24 teeth
Swiveling range	0° to 45° to the left
Cross stop tiltable	-60° to +60°
Bench size max.	800 (1450) x 550 mm
Net weight gross weight	45.5 kg 50.0 kg
Packing dimensions	865 x 585 x 480 mm

43.071.56

Packaging unit

Article number EAN code





Long-lasting induction motor



Robust base frame



Easy transport



Complete with kwb branded carbide saw blade



Long-lasting induction motor with AC



Easy transport

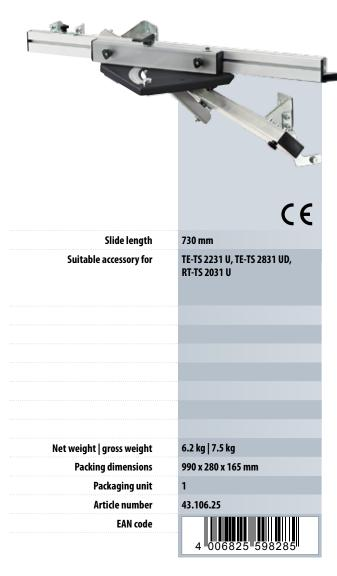


Robust base frame



Complete with kwb branded carbide saw blade

SLIDE





Expands the range of options and precision of bench-type circular saws



Cross stop with angle setting from 0° to 45°



Easy assembly



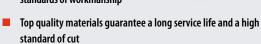
Integrated limit stop for simple repeat work

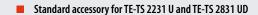




THE SPECIAL SAW BLADE FROM KWB

- Brand quality
- For the optimum in longitudinal cuts
- Special tooth geometry produces ultra-precise cuts
- Laser production processes support the highest standards of workmanship









TH-SP 204



Mains voltage	230 V ~ 50 Hz
Rating	1280 W
Plane blade speed	9200 min ⁻¹
Max. material removal	3 mm
Max. working width	204 mm
Max. height at thickness opening	120 mm
Feed speed	8 m/min
Max. angle of the parallel guide	45°

Net	weight	gross weight
	Packir	g dimensions
	P	ackaging unit
	A	rticle number
		EAN code

27.5 kg | 30.2 kg 850 x 450 x 440 mm

44.199.50

4 006825 588859



 ${\it Sturdy, solid construction}$



Surface plane with stop for chamfering



Thickness planer with pull-out workpiece support



Dust ectraction 100 mm





Mains voltage	230 V ~ 50 Hz
Rating	250 W S2 15 min
Speed	1400 min ⁻¹
Blade speed	900 m/min
Bandsaw blade	1400 x 7 mm 6 teeth / 25.4 m
Maximum cutting height	80 mm (90°)
Reach	200 mm
Swiveling range	-4° bis 46°
Table size	300 x 300 mm
Net weight gross weight	15.4 kg 17.6 kg
Packing dimensions	370 x 720 x 280 mm
Packaging unit	1
Article number	43.080.15

EAN code





Infinitely tilting saw table



Parallel stop guide



Height adjustment of blade bearings for greater sawing accuracy



Connection for vacuum extraction system 36 mm



Infinitely tilting machine table



Electronic blade speed controller for handling a variety of materials



Quick-release clamp makes it easy to change the saw blade



Height adjustable blow-off device



TH-US 240



Mains voltage Rating Speed Grinding wheel dimensions Grinding/sanding belt dimensions Belt speed 230 V ~ 50 Hz
240 W 52 30 min
2950 min⁻¹
Ø 150 x Ø 12.7 x 20 mm
50 x 686 mm
900 m/min.

Net weight | gross weight Packing dimensions Packaging unit Article number EAN code 7.3 kg | 8.3 kg 410 x 350 x 230 mm

44.661.50

4 006825 595789



 $2\,tool\,supports\,ensure\,maximum\,variability$



Rubber feet for safe, low-vibration stability



Adjustable spark guard window for safety when working



Sturdy, compact design in metal



TC-US 400

TC-WW 350




Mains voltage	230 V ~ 50 Hz
Rating	375 W S2 30 min
Speed	1450 min ⁻¹
Grinding wheel	Ø 150 mm
Grinding /sanding belt	915 x 100 mm
Table incline	0° to 45°
Cross stop swivel range	-60° to +60°
Net weight gross weight	12.1 kg 12.9 kg
Packing dimensions	500 x 312 x 253 mm

44.192.55

Packaging unit

Article number

EAN code





Swiveling belt grinding/sanding device with workpiece stop



Tilting and swiveling aluminum support table, workplace versatile usable





Connection for dust extractor for a clean



Four adjustable speed settings



Robust, tool-free adjustable tool support



Tailstock with live spindle tip for securing and centering the workpiece, tool-free adjustable



Front end driver and face plate for many different applications

E-STAND

BASE FRAME

RT-VE 550



Assembly width	340 – 445 mm
Assembly depth	max. 410 mm
Working height	81 cm
Can be combined with	TE-SM 2131 Dual, TE-SM 2534 Dual, TH-MS 2112, TH-MS 2513 L, TE-MS 2112 L, TH-SM 2131 Dual, TH-SM 2534 Dual, TC-MS 2112, TC-SM 2131 Dual, TC-SM 2534 Dual

Net weight gross weight
Packing dimensions
Packaging unit
Article number

10.4 kg | 11.4 kg 795 x 340 x 120 mm 43.106.20

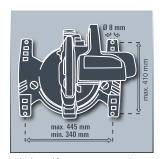


Rating	550 W S1
Speed	2900 min ⁻¹
Debris bag volume	651
Air capacity	1150 m³/h
Vacuum	max. 1600 Pa
Dust extraction connector	Ø 100 mm / Ø 36 mm
Hose length	2.5 m
Net weight gross weight	20.0 kg 23.0 kg
Packing dimensions	890 x 540 x 380 mm
Packaging unit	1
Article number	43.041.40
EAN code	



One height adjustable foot for level control

Aluminium assembly rail with sliding blocks



Can be used for semi-stationary machines



Sturdy X-strutting apart



Mitre saws



Table saws



Bandsaws



Stationary planes

TCT SAW BLADE







PU 1





TCT SAW BLADE-SET TE-MS 2112 L, TC-SM 2131 Dual, TE-SM 2131 Dual, RT-TS 1221 24 teeth | Ø 210 x Ø 30 x 2.8 mm



Art. No. 45.020.48 PU 1 EAN code






Art. No. 43.112.00 PU 1

EAN code











































TH-VC 1318

TH-VC 1425



	ϵ
L	7

Mains voltage	230 V ~ 50 Hz
Rating	500 W S1
Suction power	130 mbar
Suction hose length	1.0 m
Tank volume	181
Net weight gross weight	2.9 kg 3.7 kg
Packing dimensions	325 x 310 x 375 mm
Packaging unit	1
Article number	23.516.22
EAN code	



	Mains voltage
	Rating
	Suction power
Suct	ion hose length
	Tank volume

230 V ~ 50 Hz 700 W S1 140 mbar 1.0 m 25 I

Net weight gross weight
Packing dimensions
Packaging unit
Article number
EAN code

3.8 kg | 4.9 kg 330 x 328 x 490 mm 1 23.516.31





Carrying handle




Fine filter



Wheels



Fine filter



Level indicator



Cable rewind



Level indicator



Cable rewind

TC-VC 1812 S

TH-VC 1815



	• •
Mains voltage	220 – 240 V ~ 50 Hz
Rating	1250 W S1
Suction power	180 mbar
Suction hose length	1.5 m
Suction hose diameter	36 mm
Tank volume	121

Net weight gross weight				
Packing dimensions				
Packaging unit				
Article number				
EAN code				

3.6 kg 4.4 kg
290 x 285 x 420 mm
1
23.423.70
 4 006825 603057





Practical cable holder



Blow connector



Packaging unit Article number

EAN code

Practical cable holder



23.402.90

Blow connector



Accessory mount



Wheels



Accessory mount



Wheels

TH-VC 1820 S



Mains voltage	230 V ~ 50 Hz
Rating	1250 W S1
Suction power	180 mbar
Suction hose length	1.5 m
Suction hose diameter	36 mm
Tank volume	201
Noise level	82 dB(A)

Net weight | gross weight **Packing dimensions Packaging unit** Article number EAN code

4.7 kg | 5.6 kg 325 x 320 x 460 mm

23.421.67







Blow connector



Accessory mount



Wheels

WET AND DRY VACUUM CLEANER **WITH ASH FILTER**

TH-VC 1820 S KIT Item identical to TH-VC 1820 S, but **with ash filter**





TH-VC 1930 SA

TE-VC 1820











Blow connector



Practical cable holder



Blow connector



Water drain screw



Wheels



Accessory mount



Wheels

WET AND DRY VACUUM CLEANER





Mains voltage	230 V ~ 50 Hz
Rating	800 W S1
Suction power	190 mbar
Automatic socket outlet max.	2600 W
Suction hose length	3.0 m
Suction hose diameter	36 mm
Tank volume	251
Noise level	72 dB(A)
Not woight gross woight	9.7 kg 11.6 kg









Suction hose length
Suction hose diameter

Tank volume

Noise level

10.2 kg | 13.1 kg 472 x 386 x 561 mm 1

23.423.63

3.0 m

36 mm

74 dB(A)

30 I









Water drain screw



Wheels

Accessory mount



Trolley function



Accessory mount



Water drain screw



Comprehensive range of accessories









Blow connector for blow-cleaning of hard-to-



Practical accessories holder for neat storage



Water drain screw for emptying the tank



Practical cable holder for neat storage





ECO-POWER

Technical know-how for the well-being of our environment

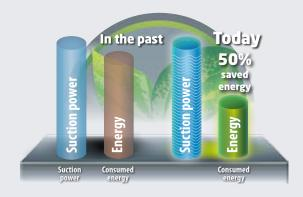
Each of us is responsible for the environment in which we live. With know-how and technology we want to make efficient use of energy. ECO Power stands for the use of efficient technology. We exploit every possibility for appreciably improving the ratio of energy input and yield in all our products.


ECO-Power stands for: ■ Optimised energy efficiency – high performance with low energy consumption

- Intelligent, technically sophisticated product development High-quality components
- Well-conceived product design

Extreme Durability:

- **High-quality components**
- First-class workmanship
- Long life guaranteed!























DIRT BAG KIT





HIGH PRESSURE CLEANER

TC-HP 1334



Mains voltage	220 V – 240 V ~ 50 Hz
Rating	1300 W S1
Max. Working pressure	100 bar
Delivery rate	340 l/h
Range	3 m hose + 5 m power cable
Standard accessories	Easy pack
Net weight gross weight	5.6 kg 6.4 kg
Packing dimensions	250 x 210 x 470 mm
Packaging unit	1
Article number	41.407.10
EAN code	





The featherweight: portable and ideal for mobile use



Practical: lance holder, hose and cable winder



With Jet-Click separator — for easy attachment of the nozzles to the device



Practical, additional cable holder



Handle and sturdy wheels ensure maximum mobility



With Jet-Click separator — for easy attachment of the nozzles to the device



Practical: lance holder, hose and cable winder



Detachable hose ensures maximum flexibility





Packaging unit

Article number EAN code

Handle and sturdy wheels ensure maximum



41.407.30

Practical: lance holder, hose and cable winder



With Jet-Click separator — for easy attachment of the nozzles to the device



Detachable hose ensures maximum flexibility



Einhell Germany AG





Accessories with system









Easy pack - included with all pressure cleaners











Pivoted gun

Rotating nozzle

Spray container

Basic pack - included with selected pressure cleaners



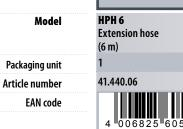


Spot/wide jet nozzle

Terrace cleaner

Extra accessories - also available







HPWB 17 Washing brush (17 cm wide) 41.440.08



HPRB 15 Rotating washing brush (Ø 15 cm) 41.440.09



HPAN 90 Angle nozzle (90°) 41.440.07



OIL-FREE COMPRESSOR

TH-AC 190 Kit

TH-AC 190/6 OF







Maintenance-free operation




 $\label{thm:continuous} \textit{Ergonomic design for easy transport}$



Space saving storing



Light and compact construction



Maintenance-free motor



Ergonomic design for easy transport



Mobile compressor with compressed air storage



Cable rewind

TH-AC 200/24 OF





€

Mains voltage	230 V ~ 50 Hz
Rating	1100 W S1
Intake capacity	140 l/min
Output	at 0 bar: 110 l/min at 4 bar: 70 l/min at 7 bar: 45 l/min
Tank capacity	241
Speed	2850 min ⁻¹
Pump speed	2850 min ⁻¹
Operating pressure	max. 8 bar
Number of cylinders	1
Net weight gross weight	19.5 kg 21.0 kg
Packing dimensions	575 x 270 x 605 mm
Packaging unit	1
Article number	40.205.15
EAN code	4 006825 595925

TC-AC 190/24/8



Mains voltage	230 V ~ 50 Hz
Rating	1500 W S2 15 min
Intake capacity	15 l/min
Output	at 0 bar: 98 l/min at 4 bar: 76 l/min at 7 bar: 60 l/min
Tank capacity	241
Speed	2850 min ⁻¹
Pump speed	2850 min ⁻¹
Operating pressure	max. 8 bar
Number of cylinders	1
Net weight gross weight	25.2 kg 27.0 kg
Packing dimensions	605 x 265 x 635 mm
Packaging unit	1
Article number	40.073.25
EAN code	4 006825 610635



Maintenance-free motor



Numerous applications up to 8 bar



Big wheels and holder for easy transport



User-friendly drain screw



Maintenance-free motor



Big wheels and holder for easy transport



Numerous applications up to 8 bar



User-friendly drain screw

OIL-FREE COMPRESSOR

TH-AC 200/40 OF





CE

Mains voltage
Rating
Intake capacity
Output
Tank capacity
Speed
Pump speed
Operating pressure
Number of cylinders
Net weight gross weight
Packing dimensions
Packaging unit
Article number
EAN code

230 V ~ 50 Hz
1100 W S1
140 l/min
at 0 bar: 110 l/min at 4 bar: 70 l/min at 7 bar: 45 l/min
40 I
2850 min ⁻¹
2850 min ⁻¹
max. 8 bar
1
23.0 kg 25.0 kg
680 x 320 x 655 mm
1
40.205.16



Maintenance-free motor



Big wheels and holder for easy transport



Numerous applications up to 8 bar



User-friendly drain screw







Mains voltage	230 V ~ 50 Hz
Rating	2200 W S3 50%
Intake capacity	400 l/min
Output	at 0 bar: 319 l/min at 4 bar: 207 l/min at 7 bar: 176 l/min
Tank capacity	501
Speed	2850 min ⁻¹
Pump speed	2850 min ⁻¹
Operating pressure	max. 8 bar
Number of cylinders	2
Net weight gross weight	40.0 kg 43.0 kg
Packing dimensions	770 x 350 x 670 mm
Packaging unit	1
Article number	40.101.85
EAN code	4 006825 611632







Numerous applications up to 8 bar



Big wheels and holder for easy transport



User-friendly drain screw



TH-AC 200/30 OF

TH-AC 240/50/10 OF





CE

230 V ~ 50 Hz
1100 W S3 25%
200 l/min
at 0 bar: 165 l/min at 4 bar: 83 l/min at 7 bar: 60 l/min
301
15000 min ⁻¹
3550 min ⁻¹
max. 8 bar
1
18.1 kg 19.6 kg
360 x 325 x 795 mm
1
40.103.94
4 006825 597288





Mains voltage	230 V ~ 50 Hz
Rating	1500 W S3 25%
Intake capacity	240 l/min
Output	at 0 bar: 173 l/min at 4 bar: 107 l/min at 7 bar: 76 l/min
Tank capacity	501
Speed	18000 min ⁻¹
Pump speed	4000 min ⁻¹
Operating pressure	max. 10 bar
Number of cylinders	1
Net weight gross weight	22.3 kg 24.6 kg
Packing dimensions	360 x 345 x 840 mm
Packaging unit	1
Article number	40.103.93
EAN code	4 006825 597295



Maintenance-free motor



Numerous applications up to 8 bar



Compact, space-saving design



Maintenance-free motor



Big wheels and holder for easy transport



Numerous applications up to 10 bar



Compact, space-saving design




TE-AC 230/24

TE-AC 270/24/10



Mains voltage	230 V ~ 50 Hz
Rating	1500 W S1
Intake capacity	230 l/min
Output	at 0 bar: 132 l/min at 4 bar: 102 l/min at 7 bar: 83 l/min
Tank capacity	241
Speed	2850 min ⁻¹
Pump speed	2850 min ⁻¹
Operating pressure	max. 8 bar
Number of cylinders	1
Net weight gross weight	22.9 kg 25.7 kg
Packing dimensions	615 x 275 x 633 mm
Packaging unit	1
Article number	40.104.60
EAN code	4 006825 594478





Oil lubrication contributes to long life



Numerous applications up to 8 bar

User-friendly drain screw





Oil lubrication contributes to long life



Numerous applications up to 10 bar

Big wheels and holder for easy transport



Large, easy-to-read pressure indicators



Big wheels and holder for easy transport



COMPRESSOR

TE-AC 270/50/10



	Carry
Mains voltage	230 V ~ 50 Hz
Rating	1800 W S1
Intake capacity	270 l/min
Output	at 0 bar: 140 l/min at 4 bar: 127 l/min at 7 bar: 100 l/min
Tank capacity	501
Speed	2850 min ⁻¹
Pump speed	2850 min ⁻¹
Operating pressure	max. 10 bar
Number of cylinders	1
Net weight gross weight	33.7 kg 36.8 kg
Packing dimensions	770 x 330 x 720 mm
Packaging unit	1
Article number	40.104.40
EAN code	4 006825 594447



Oil lubrication contributes to long life



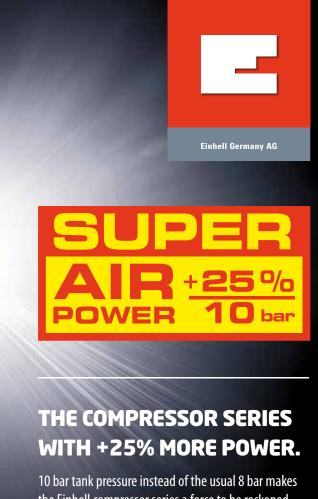
Big wheels and holder for easy transport



Numerous applications up to 10 bar



Large, easy-to-read pressure indicators



10 bar tank pressure instead of the usual 8 bar makes the Einhell compressor series a force to be reckoned with for all those day-to-day jobs. Where standard compressors reach their limits, Einhell Super Air Power compressors only just begin to show what they are really made of. The benefits for you are an unimagined diversity of uses and compressed air accessories!

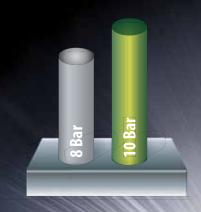
WITH SUPER AIR POWER YOU WORK:

More efficiently

More quickly

With greater versatility

+25% more energy



TE-AC 300/50/10



Mains voltage	230 V ~ 50 Hz
Rating	2000 W S3 50%
Intake capacity	300 I / min
Output	at 0 bar: 243 l/min at 4 bar: 217 l/min at 7 bar: 184 l/min
Tank capacity	501
Speed	2850 min ⁻¹
Pump speed	1330 min ⁻¹
Operating pressure	max. 10 bar
Number of cylinders	2
Net weight gross weight	49.3 kg 54.8 kg
Packing dimensions	850 x 365 x 750 mm
Packaging unit	1
Article number	40.101.81
EAN code	4 006825 593129



Oil lubrication contributes to long life



Numerous applications up to 10 bar



Belt drive for low-noise operation and high efficiency



High air delivery rate thanks to a double compressor unit



COMPRESSOR

TE-AC 480/100/10 D

THREE PHASE CURREN

THREE







Mains voltage 400 V 3~ 50 Hz three phase current

3000 W S1

Rating Intake capacity Output

480 I / min at 0 bar: 389 I/min at 4 bar: 348 I/min at 7 bar: 308 I/min

Tank capacity Speed Pump speed 100 I 2850 min⁻¹ 1310 min⁻¹

Operating pressure Number of cylinders max. 10 bar


Net weight | gross weight Packing dimensions 72.1 kg | 81.1 kg 1005 x 412 x 890 mm

Packaging unit Article number

EAN code

number 40.102.31





Oil lubrication contributes to long life



Numerous applications up to 10 bar



Belt drive for low-noise operation and high efficiency



Large air supply for many different applications



MORE OPTIONS, MORE PERSPECTIVE!

The graphs on the compressor tanks indicate the many different uses of the relevant device.



BLOW-OUT PISTOLS

For easy and fast cleaning of work areas. Short and long blow-out pistols.



TIRE INFLATION METERS

For filling ties of all kinds. Tire inflation meter also available in professional version.



SPRAY GUNS AND UNDERSEAL SPRAY GUNS

Flexible in use – including for underseal applications.



PAINT SPRAY GUNS

The quick and easy solution for a wide variety of painting jobs.



RATCHET AND HAMMER SCREWDRIVER

With the ratchet and hammer screwdriver you'll release and fasten practically any screw.



ROD GRINDER

For carrying out grinding jobs of all types with ease.



STAPLER & NAILER SET

With staples and nails of many different sizes.



ECCENTRIC GRINDER/SANDER

For the effortless grinding/sanding of even large areas.



CHISEL HAMMER SET

Together with the Super Air Power provided by Einhell compressors you can tackle even small demolition jobs.



JET GUN & SUCTION-FEED SPRAY PISTOL

Enables applications like sandblasting.















































FILTER + PRESSURE REDUCER

incl. threaded nipple and quick-lock coupling R1/4"

Art. No. 41.342.00 PU 1 EAN code



COMBINATION CONDITIONING UNIT

incl. threaded nipple and quick-lock coupling R1/4"

Art. No. 41.350.01 PU 1



SPIRAL HOSE



Art. No. 41.394.10 PU 1





Art. No. 41.381.00 PU 1 EAN code

FABRIC HOSE

Art. No. 41.382.10




QUICK-LOCK COUPLING



Art. No. 41.392.07

QUICK-LOCK COUPLING R 1/2" external thread





FILTER + PRESSURE REDUCER

incl. threaded nipple and quick-lock coupling R3/8"

PU 1 EAN code



COMBINATION CONDITIONING UNIT

incl. threaded nipple and quick-lock coupling R3/8"

Art. No. 41.350.00 EAN code



SPIRAL HOSE



FABRIC HOSE



Art. No. 41.382.00 PU 1 EAN code

AUTOMATIC HOSE ROLLER



Art. No. 41.380.00 EAN code

QUICK-LOCK COUPLING



Art. No. 41.392.08



QUICK-LOCK COUPLING











































TILE CUTTING MACHINE

RT-TC 430 U

TC-TC 618



	CE
Mains voltage	230 V ~ 50 Hz
Rating	600 W S2 10 min
Speed	3000 min ⁻¹
Max. cutting thickness	35 mm (90°), 22 mm (45°)
Diamond cutting wheel	Ø 180 x Ø 25.4 mm
Protection class	IP 54
Swiveling range	0° to 45°
Workbench size	330 x 360 mm
Net weight gross weight	9.4 kg 10.1 kg
Packing dimensions	380 x 340 x 190 mm
Packaging unit	1

Article number EAN code 43.011.80



IP 54 0° to 45°

500 x 385 mm



Protection class

Swiveling range

Workbench size







Table adjustment (tilt)

Dust-free operation thanks to wet cutting



Precise cuts thanks to parallel stop



Cable rewind



Precisely adjustable stop



Pivot-mounted motor guide



Water collection tank with cooland pump



Turbo diamond cutting wheel

TILE CUTTING MACHINE

RT-TC 520 U

WITH BASE FRAME



Mains voltage	230 V ~ 50 Hz
Rating	800 W S1
Speed	3000 min ⁻¹
Max. cutting thickness	30 mm (90°), 25 mm (45°)
Max. cutting length	520 mm
Diamond cutting wheel	Ø 200 x Ø 25.4 mm (turbo)
Protection class	IP 54
Swiveling range	0° to 45°
Workbench size	570 x 385 mm
Net weight gross weight	28.7 kg 31.6 kg
Packing dimensions	890 x 490 x 350 mm
Packaging unit	1
Article number	43.012.71

EAN code



TILE CUTTING MACHINE

TE-TC 620 U



Laser for precise cutting

Water collection tank with coolant pump



Pivot-mounted motor guide



Removable laser



Folding feet



1 height-adjustable foot



Easy transport



Pump guard cage





STONE CUTTING MACHINE

RT-SC 570 L WITH BASE FRAME



Mains voltage	230 V ~ 50 Hz
Rating	1500 W S2 20 min
Speed	3000 min ⁻¹
Max. cutting thickness	60 mm (90°), 48 mm (45°)
Max. cutting length	570 mm
Diamond cutting wheel	Ø 250 x Ø 25.4 mm (turbo)
Protection class	IP 54
Swiveling range	0° to 45°
Workbench size	630 x 450 mm

Net weight | gross weight Packing dimensions Packaging unit Article number EAN code

47.3 kg | 51.0 kg 1020 x 580 x 445 mm

43.014.44





Plunge cutting function



Feet can be mounted without tools



Angle stop



Removable laser

STONE CUTTING MACHINE

RT-SC 920 L

WITH BASE FRAME



Mains voltage
Rating
Speed
Max. cutting thickness
Max. cutting length
Diamond cutting wheel
Protection class
Swiveling range
Workbench size

Net weight	gross weight
Packin	g dimensions
P	ackaging unit
A	rticle number
	EAN code

230 V ~ 50 Hz	
2200 W S2 20 r	n

3000 min⁻¹

70 mm (90°), 55 mm (45°)

920 mm

Ø 300 x Ø 25.4 mm (turbo)

IP 54

0° to 45°

920 x 550 mm

65.1 kg | 71.6 kg 1450 x 705 x 490 mm

43.014.32





Plunge cutting function



Feet can be mounted without tools



Angle stop



Removable laser



DIAMOND CUTTING WHEEL

Art. No. 43.011.70 PU 1 EAN code



TURBO DIAMOND CUTTING WHEEL

TC-TC 618 Ø 180 x Ø 25.4 mm

PU 1 EAN code



TURBO DIAMOND CUTTING WHEEL

for RT-TC 520 U, TE-TC 620 U Ø 200 x Ø 25.4 mm

EAN code



TURBO DIAMOND CUTTING WHEEL for RT-SC 570 L Ø 250 x Ø 25.4 mm

Art. No. 43.011.77 EAN code



TURBO DIAMOND CUTTING WHEEL for RT-SC 920 L Ø 300 x Ø 25.4 mm

Art. No. 43.011.78 PU 1 EAN code





BENCH GRINDER

TH-XG 75 Kit

TH-BG 150







Adjustment of the rotational speed to suit the application



 $\label{thm:continuous} \mbox{Wider range of options thanks to flexible shaft}$



Fine polishing wheel



Large grinding wheel



Rubber feet ensure safe, low-vibration stability



Long service life thanks to robust compact metal construction



Adjustable spark guard window



Includes coarse and fine grinding/sanding wheel (K36/K60)



CE

TC-BG 175



Mains voltage	230 V ~ 50 Hz
Rating	400 W S2 30 min
Speed	2950 min ⁻¹
Grinding wheel	Ø 175 x Ø 32 x 25 mm

Net weight | gross weight Packing dimensions Packaging unit Article number EAN code 11.1 kg | 11.7 kg
420 x 255 x 252 mm
1
44.126.30





Rubber feet ensure safe, low-vibration stability



Adjustable spark guard window



Long service life thanks to robust compact metal construction



Includes coarse and fine grinding/sanding wheel (K36/K60)



((

BENCH GRINDER

TC-BG 200

TC-WD 150/200



Mains voltage	230 V ~ 50 Hz
Rating	400 W S2 30 min
Speed	2950 min ⁻¹
Grinding wheel	Ø 200 x Ø 32 x 25 mm
Net weight gross weight	12.9 kg 13.3 kg
Packing dimensions	430 x 270 x 290 mm
Packaging unit	1
Article number	44.128.20
EAN code	4 006825 601695



Mains voltage	230 V ~ 50 Hz
Rating	250 W S2 30 min
Speed	Dry: 2950 min ⁻¹ Wet: 134 min ⁻¹
Grinding wheel	Dry: Ø 150 x Ø 12.7 x 20 mm, Wet: Ø 200 x Ø 20 x 40 mm
Net weight gross weight	9.9 kg 11.2 kg
Packing dimensions	530 x 320 x 300 mm
Packaging unit	1
Article number	44.172.40
EAN code	



Rubber feet ensure safe, low-vibration stability



Adjustable spark guard window



Long service life thanks to robust compact metal construction



Includes coarse and fine grinding/sanding wheel (K36/K60)



Rubber feet ensure safe, low-vibration stability



Corrosion-resistant water tank



Robust and compact metal structure for a long service life



Includes coarse and fine grinding/sanding wheel (K36/K60)

TH-US 240



Mains voltage	230 V ~ 50 Hz
Rating	240 W S2 30 min
Speed	2950 min ⁻¹
Grinding wheel dimensions	Ø 150 x Ø 12.7 x 20 mm
Grinding/sanding belt dimensions	50 x 686 mm
Belt speed	900 m/min.
Net weight gross weight	7.3 kg 8.2 kg
Packing dimensions	410 x 340 x 215 mm
Packaging unit	1
Article number	44.661.50
EAN code	





2 tool supports ensure maximum variability



Rubber feet for safe, low-vibration stability



Adjustable spark guard window for safety when working



Sturdy, compact design in metal



High-torque motor



Precise mitre cuts



Safe and user-friendly fastening with quick-adjust facility



For mobile use

FINE GRINDING/ SANDING WHEEL (60) for TH-US 240, TC-WD 150/200 Ø 150 x Ø 12.7 x 20 mm

Art. No. 44.125.12 PU 1 EAN code



FINE GRINDING/ SANDING WHEEL (60) for TC-BG 150

Art. No. 44.125.14 PU 1



FINE GRINDING/ SANDING WHEEL (60) for TC-BG 175

Art. No. 44.126.10 PU 1 EAN code



FINE GRINDING/ SANDING WHEEL (60) for TC-BG 200 Ø 200 x Ø 32 x 25 mm

Art. No. 44.128.10 PU 1 EAN code



WET DISC FINE (80)

for TC-WD 150/200 Ø 200 x Ø 20 x 40 mm

Art. No. 44.173.00 PU 1 EAN code



COARSE GRINDING/ SANDING WHEEL (36)

for TH-US 240, TC-WD 150/200 Ø 150 x Ø 12.7 x 20 mm



COARSE GRINDING/ SANDING WHEEL (36) for TC-BG 150 Ø 150 x Ø 12.7 x 16 mm

Art. No. 44.125.15



COARSE GRINDING/ SANDING WHEEL (36) for TC-BG 175

Art. No. 44.126.11 PU 1 EAN code



COARSE GRINDING/ SANDING WHEEL (36) for TC-BG 200 Ø 200 x Ø 32 x 25 mm

Art. No. 44.128.11 PU 1 EAN code



GRINDING/

SANDING BELT SET for TH-US 240 50 x 686 mm, 5 pieces

Art. No. 44.198.09 PU 1 EAN code



Further accessories from



POS SYSTEMS

Get ahead with Einhell point-of-sale solutions.

Shop-in-shop systems





Shop-in-shop - 360 x 240 cm (on request) Shop-in-shop - 240 x 130 cm (on request)

Print products



Flyers/folders



Brochures



Permanent secondary displays







Wall display Euro pallet 80 x 50 cm
 (Article no. 720075)



Island display -Euro pallet 120 x 80 cm (Article no. 720080)



 Island display 2 -Euro pallet 120 x 80 cm (on request)



Modular display "BOAH HAMMA" Half-pallet 80 x 60 cm
 (Article no. 720090)



Modular display "Power X-Change" Half-pallet 80 x 60 cm
 (Article no. 720085)



Modular display "BOAH HAMMA" Quarter-pallet 60 x 40 cm
 (Article no. 720095)



Einhell Germany AG

We're always here to help — and that's a promise! Is there anything you'd like to ask us about our products? Would you like to order a part? Your product isn't working as it should?

We're at your service!

We'll get you some help – fast and without any fuss.



iSC GmbH, Eschenstr. 6, 94405 Landau/Isar, Germany



+49 (0) 9951 959 2000



(Landline charge 14 cent/min.) (Cell phone charge 42 cent/min.)

+49 (0) 1805 835 830



isc-gmbh.info



info@isc-gmbh.info

Einhell Germany AG Wiesenweg 22 94405 Landau/Isar Germany Subject to technical modifications and errors

www.einhell.com info@einhell.com © 2015 Einhell Germany AG Item no. 110170 As of: 11.2015

definally no

